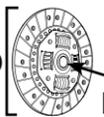


01

NÚMERO DE PARTE

CSC

DIÁMETRO



ESTRIADO

APLICACIÓN

FIAT - AUTOMÓVIL

Palio sedán

L4 1.6L (103HP) MPFI DOHC 06-09 EJ-FI20A 200mm - 7 7/8" 20D - 0

Palio Adventurer

L4 1.6L (103HP) MPFI DOHC 04-09 EJ-FI20A 200mm - 7 7/8" 20D - 0

Siena

L4 1.6L (103HP) MPFI DOHC 04-05 EJ-FI20A 200mm - 7 7/8" 20D - 0

FORD - AUTOMÓVIL

Capri

L4 1.6L Turbo 91-94 EJ-MA23D 225mm - 8 7/8" 22D - 22.4 x 24.4

Contour

L4 2.0L (125HP) DOHC 16V 5Vel Transm. MTX75 96-99 EJ-F24C X 240mm - 9 7/16" 23D - 23.1 x 26.1

V6 2.5L (170HP) DOHC, 24V, 5Vel Transm MTX 75 98-00 EJ-F24D X 239mm - 9 3/8" 23D - 23.1 x 26.1

Contour SVT

V6 2.5L (195HP) DOHC, 24V, 5Vel Transm MTX 75 98-00 EJ-F24D X 239mm - 9 3/8" 23D - 23.1 x 26.1

Escort

L4 1.6L 81-82 EJ-F20A 200mm - 7 7/8" 20D - 20.0 x 22.2

L4 1.8L (127HP) DOHC 94-95 EJ-F23H 215mm - 8 7/16" 22D - 22.4 x 24.4

L4 1.8L (98HP) SOHC 95-96 EJ-F20B 200mm - 7 7/8" 20D - 20.0 x 22.2

L4 1.9L 85-87 EJ-F22A 215mm - 8 7/16" 20D - 20.1 x 23.1

L4 1.9L (Con casquillo candelero) 88-90 EJ-F22B 215mm - 8 7/16" 20D - 20.1 x 23.1

L4 1.9L 95-96 215mm - 8 7/16" 20D - 20.1 x 23.1

L4 2.0L (110HP) SOHC 5Vel 97-01 EJ-F23C 225mm - 8 7/8" 22D - 22.4 x 24.4

L4 2.0L Diesel 84-87 EJ-F20A 200mm - 7 7/8" 20D - 20.0 x 22.2

Escort EXP

L4 1.6L 81-82 EJ-F20A 200mm - 7 7/8" 20D - 20.0 x 22.2

L4 1.9L 85-87 EJ-F22A 215mm - 8 7/16" 20D - 20.1 x 23.1

L4 1.9L (Con casquillo candelero) 88-90 EJ-F22B 215mm - 8 7/16" 20D - 20.1 x 23.1

Escort ZX2

L4 1.9L 85-87 EJ-F22A 215mm - 8 7/16" 20D - 20.1 x 23.1

L4 1.9L (Con casquillo candelero) 88-90 EJ-F22B 215mm - 8 7/16" 20D - 20.1 x 23.1

L4 2.0L (130HP) DOHC 16V 5Vel 98-01 EJ-F23C 225mm - 8 7/8" 22D - 22.4 x 24.4

Falcon

V8 4.3L (260") Versión 10" 63-64 EJ-F25J 255mm - 10 1/16" 10D - 22.4 x 27.0

V8 4.7L (289") Versión 10" 64-68 EJ-F25J 255mm - 10 1/16" 10D - 22.4 x 27.0

Fairlane

L6 4.0L (250") Versión 10" 69-70 EJ-F25J 255mm - 10 1/16" 10D - 22.4 x 27.0

V8 4.3L (260") Versión 10" 63-64 EJ-F25J 255mm - 10 1/16" 10D - 22.4 x 27.0

V8 4.7L (289") Versión 10" 63-68 EJ-F25J 255mm - 10 1/16" 10D - 22.4 x 27.0

V8 4.9L (302") Versión 10" 68-73 EJ-F25J 255mm - 10 1/16" 10D - 22.4 x 27.0

V8 4.9L (302") Versión 11" 68-73 EJ-F28A4 280mm - 11" 10D - 22.4 x 27.0

V8 5.7L (351") 69-73 EJ-F28A4 280mm - 11" 10D - 22.4 x 27.0

V8 6.4L (390") 67-69 EJ-F28A4 280mm - 11" 10D - 22.4 x 27.0

V8 6.7L (406") 63-66 EJ-F28A4 280mm - 11" 10D - 22.4 x 27.0

Fairmont

V8 4.9L (302") 68-73 EJ-F25G 255mm - 10 1/16" 10D - 22.4 x 27.0

V8 5.0L (302") 3 y 4Vel 78-81 EJ-F28A4 280mm - 11" 10D - 22.4 x 27.0

Fiesta

L4 1.3L (60HP) OHV Zetec, 5Vel 98-00 EJ-F18B 180mm - 7 1/16" 17D - 17.0 x 20.0

L4 1.3L (60HP) OHV Zetec, 5Vel 01-02 EJ-F18C X 180mm - 7 1/16" 17D - 17.0 x 20.0

L4 1.4L (90HP) DOHC Zetec, 5Vel 98-00 EJ-F18B 180mm - 7 1/16" 17D - 17.0 x 20.0



DIÁMETRO CILINDRO ESCLAVO



DIÁMETRO CILINDRO MAESTRO

PRELLENADOS

COMENTARIOS

Continuación

Continuación

EC-F23J

HM-350090

20.6mm - 13/16"

EC-F24B

HM-350090

20.6mm - 13/16"

EC-F24B

HM-350090

20.6mm - 13/16"

HM-039820

15.8mm - 5/8"

HM-039820

15.8mm - 5/8"

HE-037901

19mm - 3/4"

HM-039820

15.8mm - 5/8"

HE-900050

HM-039820

15.8mm - 5/8"

EC-F19A

HM-040005

19.0mm - 3/4"

HM-040005

19.0mm - 3/4"

HM-040005

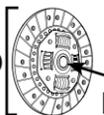
19.0mm - 3/4"

01

NÚMERO
DE PARTE

CSC

DIÁMETRO



ESTRIADO

APLICACIÓN

FORD - AUTOMÓVIL

APLICACIÓN	NÚMERO DE PARTE	CSC	DIÁMETRO	ESTRIADO
Fiesta				
L4 1.4L (90HP) DOHC Zetec, 5Vel	01-02	EJ-F18C	X	180mm - 7 1/16"
L4 1.6L (90HP) 8V, SOHC 5Vel	01-10	EJ-F19B	X	190mm - 7 1/2"
L4 1.6L (90HP) 8V, SOHC 5Vel	04-10	EJ-F19A	X	190mm - 7 1/2"
Focus				
L4 2.0L (110HP) OHV 5Vel Transm IB5	00	EJ-F22H	X	220mm - 8 11/16"
L4 2.0L (145HP) DOHC 5Vel Transm MTX75	99-04	EJ-F23I	X	228mm - 9"
Focus ZX3				
L4 2.0L (130HP) DOHC Zetec, 5Vel Transm MTX5	00-05	EJ-F23I	X	228mm - 9"
Focus SVT				
L4 2.0L (170HP) DOHC 6Vel Transm MTX75 (Modular - Volante doble masa)	02-05	EJ-F24E	X	240mm - 9 7/16"
Fusion				
L4 2.3L	06-07			
L4 3.0L	06-07			
Galaxie				
L6 3.9L (240")	65-72	EJ-F28A4		280mm - 11"
L6 4.3L (260") Versión 10"	64	EJ-F25J		255mm - 10 1/16"
V8 4.7L (289") Versión 10"	63-67	EJ-F25J		255mm - 10 1/16"
V8 4.9L (302") Versión 10"	68-72	EJ-F25J		255mm - 10 1/16"
V8 4.9L (302") Versión 11"	68-72	EJ-F28A4		280mm - 11"
V8 5.7L (351")	69-74	EJ-F28A4		280mm - 11"
V8 6.4L (390")	68-71	EJ-F28A4		280mm - 11"
V8 6.7L (406")	63-66	EJ-F28A4		280mm - 11"
Granada				
L6 4.1L (252")	75-80	EJ-F25F		255mm - 10 1/16"
V8 5.0L (302")	75-79	EJ-F25F		255mm - 10 1/16"
V8 5.0L (302")	80	EJ-F28A4		280mm - 11"
Ikon				
L4 1.6L (90HP) 8V, 5Vel	01-07	EJ-F19A	X	190mm - 7 1/2"
Ka				
L4 1.6L Zetec, 8V, 5Vel	01-08	EJ-F19A	X	190mm - 7 1/2"
LTD				
V8 4.9L (302") Versión 10"	68-72	EJ-F25J		255mm - 10 1/16"
V8 4.9L (302") Versión 11"	68-72	EJ-F28A4		280mm - 11"
V8 5.7L (351")	69-74	EJ-F28A4		280mm - 11"
LTD II				
L6 4.1L (252")	75-80	EJ-F25F		255mm - 10 1/16"
V6 4.2L (302")	80	EJ-F25F		255mm - 10 1/16"
Maverick				
L6 4.0L (250")	70-74	EJ-F25J		255mm - 10 1/16"
L6 4.0L (250")	75-77	EJ-F25F		255mm - 10 1/16"
V8 4.9L (302")	75-78	EJ-F25F		255mm - 10 1/16"
Mondeo Core MTX				
L4 2.0L (145HP) DOHC 5Vel	01-03	EJ-F23J	X	228mm - 9"
L4 2.0L (145HP) DOHC 5Vel	03	EJ-F24C	X	240mm - 9 7/16"
Mondeo Trend MTX				
V6 2.5L (170HP) DOHC 6Vel	01-04	EJ-F24D	X	239mm - 9 3/8"
Mustang				
L4 2.3L 4Vel	74-83	EJ-F21C		215mm - 8 7/16"
L4 2.3L 5Vel	87-94	EJ-F21C		215mm - 8 7/16"

DIÁMETRO
CILINDRO
ESCLAVODIÁMETRO
CILINDRO
MAESTRO

PRELLENADOS

COMENTARIOS

Continuación

Continuación

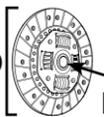
DIÁMETRO CILINDRO ESCLAVO	DIÁMETRO CILINDRO MAESTRO	PRELLENADOS	COMENTARIOS
EC-F19A			
EC-F19B	HM-040006	19.0mm - 3/4"	
EC-F19A	HM-040006	19.0mm - 3/4"	
EC-F19A	HM-800049		
EC-F23I			
EC-F23I	HM-800049		
EC-F23I	HM-800049		
HE-900050			
HE-900050			
EC-F19A	HM-040005	19.0mm - 3/4"	
EC-F19A	HM-040005	19.0mm - 3/4"	
EC-F23J			
EC-F23J			
EC-F24B			

01

NÚMERO DE PARTE

CSC

DIÁMETRO



ESTRIADO

APLICACIÓN

FORD - AUTOMÓVIL

Mustang

V8 5.0L (302") 3 y 4Vel	65-85	EJ-F28A4		280mm - 11"	10D - 22.4 x 27.0
V8 5.0L (302")	79-85	EJ-F25G		255mm - 10 1/16"	10D - 22.4 x 27.0
V8 5.0L (302")	86-95	EJ-F27A		266mm - 10 1/2"	10D - 22.4 x 27.0
V8 5.7L (350") 3 y 4Vel	65-84	EJ-F28A4		280mm - 11"	10D - 22.4 x 27.0

Mustang GT

V8 4.6L (280") EFI, 5Vel Transm T45	94-01	EJ-F27A		266mm - 10 1/2"	10D - 22.4 x 27.0
V8 4.6L (280") EFI, 5Vel Transm TR3650	01-04	EJ-F28L		279mm - 11"	10D - 22.4 x 27.0

Mystique

L4 2.0L (125HP) 5Vel	95	EJ-F24C	X	240mm - 9 7/16"	23D - 23.1 x 26.1
L4 2.0L (125HP) 5Vel	96-98	EJ-F24C	X	240mm - 9 7/16"	23D - 23.1 x 26.1
V6 2.5L Duratec, 5Vel	95-00	EJ-F24D	X	239mm - 9 3/8"	23D - 23.1 x 26.1

Probe

L4 2.0L	93-97				
L4 2.2L Excepto Turbo	89-92	EJ-MA23D		225mm - 8 7/8"	22D - 22.4 x 24.4
L4 2.2L Turbo	89-92				
V6 2.5L	93-97	EJ-F23F		225mm - 8 7/8"	22D - 22.4 x 24.4
V6 3.0L sin ABS	90-92				
V6 3.0L sin ABS Turbo, No Turbo	90-92				

Sable

L4 2.5L HSC	86-90	EJ-F22A		215mm - 8 7/16"	20D - 20.1 x 23.1
-------------	-------	---------	--	-----------------	-------------------

Taurus

L4 2.5L HSC	86-89	EJ-F22A		215mm - 8 7/16"	20D - 20.1 x 23.1
V6 3.0L	86-89	EJ-F22A		215mm - 8 7/16"	20D - 20.1 x 23.1

Tempo

L4 2.0L Diesel	84-87	EJ-F20A		200mm - 7 7/8"	20D - 20.0 x 22.2
L4 2.3L 4Vel	84-88	EJ-F22A		215mm - 8 7/16"	20D - 20.1 x 23.1
L4 2.3L 5Vel (Con Casquillo candeler)	88-94	EJ-F22B		215mm - 8 7/16"	20D - 20.1 x 23.1

Thunderbird Deseo

L4 2.3L	87-88				
V6 3.8L (231") Naturalmente aspirado y Supercargado, 5Vel (Con balero p/CSC)	87-88				
V6 3.8L (231") Naturalmente aspirado y Supercargado, 5Vel (Con balero p/CSC)	90-93	EJ-F29B		278mm - 10 15/16"	10D - 1 1/16"
V6 3.8L (231") Naturalmente aspirado y Supercargado, 5Vel	90-93	EJ-F29B3	X	278mm - 10 15/16"	10D - 1 1/16"
V6 3.8L (231") SC (Supercargado), 5Vel (Con balero p/CSC)	94-95	EJ-F29B		278mm - 10 15/16"	10D - 1 1/16"
V6 3.8L (231") SC (Supercargado), 5Vel	94-95	EJ-F29B3	X	278mm - 10 15/16"	10D - 1 1/16"

Thunderbird Deseo

V8 5.0L (302")	87-88				
V8 5.0L (302")	89-94				

Topaz

L4 2.3L OHV 4Vel	84-88	EJ-F22A		215mm - 8 7/16"	20D - 20.1 x 23.1
------------------	-------	---------	--	-----------------	-------------------

Topaz GS

L4 2.3L SOHC 5Vel (Con Casquillo Candelero)	88-94	EJ-F22B		215mm - 8 7/16"	20D - 20.1 x 23.1
---------------------------------------------	-------	---------	--	-----------------	-------------------

Topaz GL

L4 2.3L SOHC 5Vel (Con Casquillo Candelero)	88-94	EJ-F22B		215mm - 8 7/16"	20D - 20.1 x 23.1
---------------------------------------------	-------	---------	--	-----------------	-------------------

Torino

L6 4.0L (250")	69-74	EJ-F25J		255mm - 10 1/16"	10D - 22.4 x 27.0
V8 4.7L (289") Versión 10"	63-69	EJ-F25J		255mm - 10 1/16"	10D - 22.4 x 27.0
V8 4.9L (302") Versión 10"	68-74	EJ-F25J		255mm - 10 1/16"	10D - 22.4 x 27.0



DIÁMETRO CILINDRO ESCLAVO



DIÁMETRO CILINDRO MAESTRO

PRELLENADOS

COMENTARIOS

Continuación

Continuación

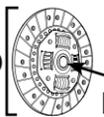
EC-F23J			HM-350090	20.6mm - 13/16"	
EC-F23J					
EC-F24B			HM-350090	20.6mm - 13/16"	
	HE-360018	19mm - 3/4"	HM-039937	15.8mm - 5/8"	
	HE-037828	19mm - 3/4"	HM-039802	15.8mm - 5/8"	
			HM-039803	15.8mm - 5/8"	
	HE-360018	19mm - 3/4"	HM-039937	15.8mm - 5/8"	
			HM-039802	15.8mm - 5/8"	
			HM-039803	15.8mm - 5/8"	
	HE-037723	25.4mm - 1"	HM-039895	15.8mm - 5/8"	
	HE-037723	25.4mm - 1"			
			HM-039837	22.2mm - 7/8"	
EC-F23P3			HM-039837	22.2mm - 7/8"	
EC-F23P3					
	HE-037723	25.4mm - 1"			
			HM-039837	22.2mm - 7/8"	

01

NÚMERO DE PARTE

CSC

DIÁMETRO



ESTRIADO

APLICACIÓN

FORD - PICK-UP / CAMIONETA

APLICACIÓN	NÚMERO DE PARTE	CSC	DIÁMETRO	ESTRIADO
E-250				
L6 4.9L (300")	83	EJ-F28G	280mm - 11"	10D - 22.4 x 27.0
L6 4.9L (300")	84	EJ-F28H	280mm - 11"	10D - 22.4 x 27.0
L6 4.9L (300")	83-87	EJ-F25F	255mm - 10 1/16"	10D - 22.4 x 27.0
L6 4.9L (300") 5Vel (Con balero p/CSC)	88-89	EJ-F25K	255mm - 10 1/16"	10D - 22.4 x 27.0
L6 4.9L (300") 5Vel	88-92	EJ-F25K3	X	255mm - 10 1/16"
L6 4.9L (300")	88-90	EJ-F28K	280mm - 11"	10D - 22.4 x 27.0
V8 5.0L (302")	84-89			
V8 5.0L (302")	88-90	EJ-F28K	280mm - 11"	10D - 22.4 x 27.0
V8 5.8L (351")	84-89			
V8 5.8L (351")	88-90	EJ-F28K	280mm - 11"	10D - 22.4 x 27.0
E-350				
L6 4.9L (300")	84-89			
L6 4.9L (300")	88-90	EJ-F28K	280mm - 11"	10D - 22.4 x 27.0
V8 5.0L (302")	83-86	EJ-F28G	280mm - 11"	10D - 22.4 x 27.0
V8 5.0L (302")	84-89			
V8 5.4L (328")	98-04			
V8 5.8L (351")	80-82	EJ-F28F	280mm - 11"	10D - 22.4 x 27.0
V8 5.8L (351")	83	EJ-F28G	280mm - 11"	10D - 22.4 x 27.0
V8 5.8L (351")	84-86	EJ-F28H	280mm - 11"	10D - 22.4 x 27.0
V8 5.8L (351")	84-89			
V8 5.8L (351")	88-90	EJ-F28K	280mm - 11"	10D - 22.4 x 27.0
V8 5.8L (351")	89-96			
V8 7.3L (444") Turbo Diesel Tritón	89			
V8 7.3L (444") Turbo Diesel Tritón	89-91			
V8 7.5L (444") Turbo Diesel Tritón	77-89			
V8 7.5L (444") Turbo Diesel Tritón	90-91			
Ecosport				
L4 2.0L 5Vel	04->>	EJ-F22J	X	220mm - 8 11/16"
Escape				
L4 2.0L	01-04	EJ-F23C		225mm - 8 7/8"
L4 2.3L	05			
L4 3.0L	01-04			
Explorer				
V6 4.0L (242") (Con balero p/CSC)	91	EJ-F25D		252mm - 9 15/16"
V6 4.0L (242")	91	EJ-F25D3	X	252mm - 9 15/16"
V6 4.0L (243")	91-92			
V6 4.0L (242") (Con balero p/CSC)	92	EJ-F25D		252mm - 9 15/16"
V6 4.0L (242")	92	EJ-F25D3	X	252mm - 9 15/16"
V6 4.0L (242") (Con balero p/CSC)	93-97	EJ-F25E		252mm - 9 15/16"
V6 4.0L (242")	93-97	EJ-F25E3	X	252mm - 9 15/16"
V6 4.0L (242") (Con balero p/CSC)	95-97	EJ-F25E		252mm - 9 15/16"
V6 4.0L (242")	95-97	EJ-F25E3	X	252mm - 9 15/16"
V6 4.0L (Autoajustable)	01-05	EJ-MA26A		257mm - 10 1/8"
L6 4.9L (300")	89-91			
F-100				
L4 2.5L Duratec 5Vel (Con balero p/CSC) (Autoajustable)	98-03	EJ-F23D		229mm - 9"
L4 2.5L Duratec 5Vel (Autoajustable)	98-03	EJ-F23D3	X	229mm - 9"
L4 2.5L Duratec 5Vel (Con balero p/CSC) (Versión NO-Autoajustable)	98-03	EJ-F23DE		229mm - 9"



DIÁMETRO CILINDRO ESCLAVO



DIÁMETRO CILINDRO MAESTRO

PRELLENADOS

COMENTARIOS

Continuación

Continuación

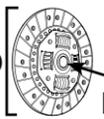
DIÁMETRO CILINDRO ESCLAVO	DIÁMETRO CILINDRO MAESTRO	PRELLENADOS	COMENTARIOS
HE-037723	25.4mm - 1"	HM-039569	22.6mm - 57/64"
HE-037723	25.4mm - 1"	HM-039569	22.6mm - 57/64"
HE-037723	25.4mm - 1"	HM-039569	22.6mm - 57/64"
HE-037723	25.4mm - 1"	HM-039569	22.6mm - 57/64"
EC-F23P3		HM-039894	22.2mm - 7/8"
		HM-039569	22.6mm - 57/64"
		HM-039894	22.2mm - 7/8"
		HM-039569	22.6mm - 57/64"
HE-037723	25.4mm - 1"	HM-039894	22.2mm - 7/8"
		HM-039569	22.6mm - 57/64"
HE-037723	25.4mm - 1"	HM-039894	22.2mm - 7/8"
		HM-039569	22.6mm - 57/64"
		HM-039894	22.2mm - 7/8"
		HM-039569	22.6mm - 57/64"
HE-037723	25.4mm - 1"	HM-039894	22.2mm - 7/8"
		HM-039569	22.6mm - 57/64"
HE-037723	25.4mm - 1"	HM-039894	22.2mm - 7/8"
EC-F19B		HM-040006	19.0mm - 3/4"
		HM-350167	18.2mm - 23/32"
		HM-350167	18.2mm - 23/32"
		HM-350167	18.2mm - 23/32"
EC-F23P3			
EC-F23P3		HM-039904	19mm - 3/4"
		HJ-009013	Bomba Maestra mas CSC
		HM-350035	19mm - 3/4"
EC-F23P3		HM-350035	19mm - 3/4"
		HM-350055	15.8mm - 5/8"
EC-F29A3		HM-350055	15.8mm - 5/8"
		HJ-009015	Bomba Maestra mas CSC
		HM-350070	16.2mm - 41/64"
EC-F29A3		HM-350070	16.2mm - 41/64"
		HJ-009055	Bomba Maestra mas CSC
		HM-039896	22.2mm - 7/8"
EC-F29A3			

01

NÚMERO DE PARTE

CSC

DIÁMETRO



ESTRIADO

APLICACIÓN

FORD - PICK-UP / CAMIONETA

F-100

L4 2.5L 5Vel Duratec (Versión NO-Autoajustable)	98-03	EJ-F23DE3	X	229mm - 9"	23D - 23.1 x 26.1
V6 3.0L 5Vel Duratec (Con balero p/CSC) (Autoajustable)	97-03	EJ-F23D		229mm - 9"	23D - 23.1 x 26.1
V6 3.0L 5Vel Duratec (Autoajustable)	97-03	EJ-F23D3	X	229mm - 9"	23D - 23.1 x 26.1
V6 3.0L 5Vel Duratec (Con balero p/CSC) (Versión NO-Autoajustable)	97-03	EJ-F23DE		229mm - 9"	23D - 23.1 x 26.1
V6 3.0L 5Vel Duratec (Versión NO-Autoajustable)	97-03	EJ-F23DE3	X	229mm - 9"	23D - 23.1 x 26.1
V6 3.8L (231") 5Vel	83	EJ-F25F		255mm - 10 1/16"	10D - 22.4 x 27.0
L6 4.9L (300") Accionamiento Hidráulico	83	EJ-F25F		255mm - 10 1/16"	10D - 22.4 x 27.0
L6 4.9L (300") Accionamiento Mecánico	83	EJ-F25G		255mm - 10 1/16"	10D - 22.4 x 27.0
L6 4.9L (300")	84-86	EJ-F28H		280mm - 11"	10D - 22.4 x 27.0
L6 4.9L (300")	84-87	EJ-F25F		255mm - 10 1/16"	10D - 22.4 x 27.0
L6 4.9L (300") 5Vel (Con balero p/CSC)	88-89	EJ-F25K		255mm - 10 1/16"	10D - 22.4 x 27.0
L6 4.9L (300") 5Vel	88-92	EJ-F25K3	X	255mm - 10 1/16"	10D - 22.4 x 27.0
L6 4.9L (300") 5Vel	88-92	EJ-F28K		280mm - 11"	10D - 22.4 x 27.0
L6 4.9L (300") 4Vel	88-93	EJ-F25F		255mm - 10 1/16"	10D - 22.4 x 27.0
V8 5.0L (302")	83	EJ-F28G		280mm - 11"	10D - 22.4 x 27.0
V8 5.0L (302")	80-83	EJ-F28G		280mm - 11"	10D - 22.4 x 27.0
V8 5.0L (302") (Versión 11")	84-86	EJ-F28H		280mm - 11"	10D - 22.4 x 27.0
L6 5.0L (302") (Versión 10")	84-86	EJ-F25F		255mm - 10 1/16"	10D - 22.4 x 27.0
V8 5.0L (302") 5Vel	88-92	EJ-F28K		280mm - 11"	10D - 22.4 x 27.0
V8 5.8L (351")	83	EJ-F28G		280mm - 11"	10D - 22.4 x 27.0
V8 5.8L (351")	84-86	EJ-F25F		255mm - 10 1/16"	10D - 22.4 x 27.0
V8 5.8L (351")	87	EJ-F28H		280mm - 11"	10D - 22.4 x 27.0
V8 5.8L (351") 5Vel	88-92	EJ-F28K		280mm - 11"	10D - 22.4 x 27.0
V8 4.7L (286") 4Vel	74-79	EJ-F28A4		280mm - 11"	10D - 22.4 x 27.0

F-100 Ranger

L4 2.5L 5Vel (Con balero p/CSC) (Autoajustable)	98-03	EJ-F23D		229mm - 9"	23D - 23.1 x 26.1
L4 2.5L 5Vel (Autoajustable)	98-03	EJ-F23D3	X	229mm - 9"	23D - 23.1 x 26.1
L4 2.5L 5Vel (Con balero p/CSC) (Versión NO-Autoajustable)	98-03	EJ-F23DE		229mm - 9"	23D - 23.1 x 26.1
L4 2.5L 5Vel (Versión NO-Autoajustable)	98-03	EJ-F23DE3	X	229mm - 9"	23D - 23.1 x 26.1

F-150

V6 3.8L (231")	83	EJ-F25F		255mm - 10 1/16"	10D - 22.4 x 27.0
V6 3.8L (231") 4Vel	91-97	EJ-F28B		280mm - 11"	10D - 22.4 x 27.0
V6 4.0L (258") (Con balero p/CSC)	90-92	EJ-F25D		252mm - 9 15/16"	23D - 23.1 x 26.1
V6 4.0L (258")	90-92	EJ-F25D3	X	252mm - 9 15/16"	23D - 23.1 x 26.1
V6 4.0L (258") (Con balero p/CSC)	94-98	EJ-F25D		252mm - 9 15/16"	23D - 23.1 x 26.1
V6 4.0L (258")	94-98	EJ-F25D3	X	252mm - 9 15/16"	23D - 23.1 x 26.1
V6 4.2L (258") EFI Dual Port Tritón, 5Vel (Con Balero p/CSC) (Autoajustable)	97-98	EJ-F29C		290mm - 11 7/16"	10D - 22.4 x 27.0
V6 4.2L (258") EFI Dual Port Tritón, 5Vel (Autoajustable)	97-98	EJ-F29C3	X	290mm - 11 7/16"	10D - 22.4 x 27.0
V6 4.2L (258") EFI Dual Port Tritón 5Vel (Con balero p/CSC) (Versión NO-Autoajustable)	97-98	EJ-F29CE		290mm - 11 7/16"	10D - 22.4 x 27.0
V6 4.2L (258") EFI Dual Port Tritón 5Vel (Versión NO-Autoajustable)	97-98	EJ-F29CE3	X	290mm - 11 7/16"	10D - 22.4 x 27.0
V6 4.2L (258")	98-03				
V6 4.6L (280")	05-06				
L6 4.9L (300") 5Vel	83-92				
L6 4.9L (300") 5Vel	92	EJ-F28E		280mm - 11"	10D - 22.4 x 27.0
L6 4.9L (300") 5Vel	95-96				



DIÁMETRO CILINDRO ESCLAVO



DIÁMETRO CILINDRO MAESTRO

PRELLENADOS

COMENTARIOS

Continuación

EC-F29A3					
EC-F29A3					
EC-F29A3					
	HE-037723	25.4mm - 1"			
	HE-037723	25.4mm - 1"			
	HE-037723	25.4mm - 1"	HM-039560	22.2mm - 7/8"	
	HE-037723	25.4mm - 1"			
EC-F23P3	HE-037723	25.4mm - 1"			
	HE-037723	25.4mm - 1"			
			HM-039560	22.2mm - 7/8"	
			HM-039560	22.2mm - 7/8"	
EC-F29A3					
EC-F29A3					
	HE-360014	21mm - 53/64"	HM-350032	18.2mm - 23/32"	HJ-009014
EC-F23P3					
EC-F23P3					
EC-F29A3					
EC-F29A3			HM-350134	18.2mm - 23/32"	
	HE-360109	21mm - 53/64"			
	HE-037723	25.4mm - 1"			Manguera de 120cm
	HE-360015	26.1mm - 33/32"	HM-350033	22.2mm - 7/8"	HJ-009005
EC-F29A3			HM-350032	18.2mm - 23/32"	HJ-009017
					Manguera de 120cm; Bomba Maestra mas CSC

APLICACIÓN

01

NÚMERO DE PARTE

CSC

DIÁMETRO



ESTRIADO

FORD - PICK-UP / CAMIONETA

Modelo	Año	Código	CSC	Diámetro	Medida
F-150					
L6 4.9L (300") 5Vel	95-97	EJ-F28E		280mm - 11"	10D - 22.4 x 27.0
V8 5.0L (302") 4Vel	65-91	EJ-F28A4		280mm - 11"	10D - 22.4 x 27.0
V8 5.0L (302") 4Vel	83-87	EJ-F28A4		280mm - 11"	10D - 22.4 x 27.0
V8 5.0L (302") 4Vel	89-91				
V8 5.0L (302") 4Vel	92				
V8 5.0L (302") 4Vel	93-94				
V8 5.0L (302") 4Vel	93-96				
V8 5.4L (328")	05-06				
V8 5.8L (351")	89-91				
V8 5.8L (351")	83-92				
V8 5.8L (351")	92				
V8 5.8L (351")	93-94				
V8 5.8L (351")	93-96				
V8 7.3L (444")	92-98				
V8 7.5L (460")	92-98				
F-150 XL					
V6 4.2L (258") Tritón 5Vel (Con balero p/CSC) (Autoajustable)	98-03	EJ-F29C		290mm - 11 7/16"	10D - 22.4 x 27.0
V6 4.2L (258") Tritón 5Vel (Autoajustable)	98-03	EJ-F29C3	X	290mm - 11 7/16"	10D - 22.4 x 27.0
V6 4.2L (258") Tritón 5Vel (Con balero p/CSC) (Versión NO-Autoajustable)	97-98	EJ-F29CE		290mm - 11 7/16"	10D - 22.4 x 27.0
V6 4.2L (258") Tritón 5Vel (Versión NO-Autoajustable)	97-98	EJ-F29CE3	X	290mm - 11 7/16"	10D - 22.4 x 27.0
F-150 Harley Davidson					
V8 5.4L (328")	01-03				
V8 5.4L (328")	06				
F-200					
V8 5.0L (304") 4Vel	65-91	EJ-F28A4		280mm - 11"	10D - 22.4 x 27.0
V8 5.0L (304") 4Vel	91-93	EJ-F28B		280mm - 11"	10D - 22.4 x 27.0
V8 5.8L (351") 4Vel	65-91	EJ-F28A4		280mm - 11"	10D - 22.4 x 27.0
F-200					
V8 7.3L (444")	92-97				
F-250					
V6 3.8L (231") 4Vel	83	EJ-F25F		255mm - 10 1/16"	10D - 22.4 x 27.0
V6 4.2L (258") (Con balero p/CSC) (Autoajustable)	97-98	EJ-F29C		290mm - 11 7/16"	10D - 22.4 x 27.0
V6 4.2L (258") (Autoajustable)	97-98	EJ-F29C3	X	290mm - 11 7/16"	10D - 22.4 x 27.0
V6 4.2L (258") (Con balero p/CSC) (Versión NO-Autoajustable)	97-98	EJ-F29CE		290mm - 11 7/16"	10D - 22.4 x 27.0
V6 4.2L (258") (Versión NO-Autoajustable)	97-98	EJ-F29CE3	X	290mm - 11 7/16"	10D - 22.4 x 27.0
V8 4.6L (280") Tritón 5Vel (Con balero p/CSC) (Autoajustable)	98-06	EJ-F29C		290mm - 11 7/16"	10D - 22.4 x 27.0
V8 4.6L (280") Tritón 5Vel (Autoajustable)	98-06	EJ-F29C3	X	290mm - 11 7/16"	10D - 22.4 x 27.0
V8 4.6L (280") Tritón 5Vel (Con balero p/CSC) (Versión NO-Autoajustable)	98-06	EJ-F29CE		290mm - 11 7/16"	10D - 22.4 x 27.0
V8 4.6L (280") Tritón 5Vel (Versión NO-Autoajustable)	98-06	EJ-F29CE3	X	290mm - 11 7/16"	10D - 22.4 x 27.0
L6 4.9L (300")	80-82	EJ-F28F		280mm - 11"	10D - 22.4 x 27.0
L6 4.9L (300") (Accionamiento Mecánico)	83	EJ-F28G		280mm - 11"	10D - 22.4 x 27.0
L6 4.9L (300") (Accionamiento Hidráulico)	83	EJ-F25F		255mm - 10 1/16"	10D - 22.4 x 27.0
L6 4.9L (300")	84-87	EJ-F25F		255mm - 10 1/16"	10D - 22.4 x 27.0
L6 4.9L (300") 5Vel (Con balero p/CSC)	88-92	EJ-F25K		255mm - 10 1/16"	10D - 22.4 x 27.0
L6 4.9L (300") 5Vel	88-92	EJ-F25K3	X	255mm - 10 1/16"	10D - 22.4 x 27.0



DIÁMETRO CILINDRO ESCLAVO



DIÁMETRO CILINDRO MAESTRO

PRELLENADOS

COMENTARIOS

Continuación

Continuación

Modelo	Código	Diámetro	Código	Diámetro	Prellenados	Comentarios
	HE-360014	21mm - 53/64"	HM-350032	18.2mm - 23/32"	HJ-009014	Manguera de 120cm
	HE-037723	25.4mm - 1"	HM-039560	22.2mm - 7/8"		
	HE-037723	25.4mm - 1"				
	HE-037723	25.4mm - 1"	HM-350033	22.2mm - 7/8"		
EC-F29A3			HM-350032	18.2mm - 23/32"	HJ-000150 HJ-009017	Manguera de 120cm; Bomba Maestra mas CSC
	HE-360109	21mm - 53/64"				
	HE-037723	25.4mm - 1"	HM-350033	22.2mm - 7/8"		
	HE-360015	26.1mm - 33/32"	HM-350033	22.2mm - 7/8"	HJ-009005	
EC-F29A3					HJ-000150	
			HM-350032	18.2mm - 23/32"	HJ-009017	Manguera de 120cm; Bomba Maestra mas CSC
	HE-037745	31.7mm - 1 1/4"				
	HE-037745	31.7mm - 1 1/4"				
EC-F29A3						
			HM-350134	18.2mm - 23/32"		
	HE-360109	21mm - 53/64"				
	HE-360014	21mm - 53/64"	HM-350032	18.2mm - 23/32"	HJ-000150	
	HE-360015	26.1mm - 33/32"				
EC-F29A3						
EC-F29A3			HM-350134	18.2mm - 23/32"		
EC-F29A3			HM-350134	18.2mm - 23/32"		
			HM-350134	18.2mm - 23/32"		
EC-F29A3			HM-350134	18.2mm - 23/32"		
	HE-037723	25.4mm - 1"	HM-039560	22.2mm - 7/8"		
	HE-037723	25.4mm - 1"	HM-039560	22.2mm - 7/8"		
	HE-037723	25.4mm - 1"				
EC-F23P3			HM-350033	22.2mm - 7/8"		

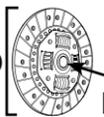
APLICACIÓN

01

NÚMERO DE PARTE

CSC

DIÁMETRO



ESTRIADO

FORD - PICK-UP / CAMIONETA

F-250					
L6 4.9L (300") 5Vel	88-92	EJ-F28K		280mm - 11"	10D - 22.4 x 27.0
L6 4.9L (300") 5Vel	92	EJ-F28K		280mm - 11"	10D - 22.4 x 27.0
L6 4.9L (300") 4Vel	88-93	EJ-F25F		255mm - 10 1/16"	10D - 22.4 x 27.0
L6 4.9L (300")	95-96				
V8 5.0L (302") 4Vel	83-84	EJ-F28A4		280mm - 11"	10D - 22.4 x 27.0
V8 5.0L (302") 4Vel	65-91	EJ-F28A4		280mm - 11"	10D - 22.4 x 27.0
V8 5.0L (302") 4Vel	83-91				
V8 5.0L (302") 4Vel	92	EJ-F28K		280mm - 11"	10D - 22.4 x 27.0
V8 5.0L (302") 4Vel	92				
V8 5.0L (302") 4Vel	91-97	EJ-F28B		280mm - 11"	10D - 22.4 x 27.0
V8 5.0L (302") 4Vel	95-96				
V8 5.4L (328")	99				
V8 5.8L (351") 4Vel	65-91	EJ-F28A4		280mm - 11"	10D - 22.4 x 27.0
V8 5.8L (351") 4Vel	83-84	EJ-F28A4		280mm - 11"	10D - 22.4 x 27.0
V8 5.8L (351") 4Vel	83-87	EJ-F28A4		280mm - 11"	10D - 22.4 x 27.0
V8 5.8L (351") 4Vel	89-91	EJ-F28A4		280mm - 11"	10D - 22.4 x 27.0
V8 5.8L (351") 4Vel	92	EJ-F28B		280mm - 11"	10D - 22.4 x 27.0
V8 5.8L (351") 4Vel	92-97	EJ-F28B		280mm - 11"	10D - 22.4 x 27.0
V8 5.8L (351") 4Vel	95-96				
V8 6.8L (413")	99				
V8 7.3L (444")	92-97				
V8 7.5L (460")	93-97	EJ-F31A		305mm - 12"	10D - 32.3
F-250 Lobo					
V8 5.8L (351") (210HP) 4Vel	95	EJ-F28B		280mm - 11"	10D - 22.4 x 27.0
F-250 XL, XLT 4x2 y 4x4					
V8 4.6L (280") Tritón 5Vel (Con balero p/CSC) (Autoajustable)	98-06	EJ-F29C		290mm - 11 7/16"	10D - 22.4 x 27.0
V8 4.6L (280") Tritón 5Vel (Autoajustable)	98-06	EJ-F29C3	X	290mm - 11 7/16"	10D - 22.4 x 27.0
V8 4.6L (280") Tritón 5Vel (Con balero p/CSC) (Versión NO-Autoajustable) (Versión NO-Autoajustable)	98-06	EJ-F29CE		290mm - 11 7/16"	10D - 22.4 x 27.0
V8 4.6L (280") Tritón 5Vel (Versión NO-Autoajustable) (Versión NO-Autoajustable)	98-06	EJ-F29CE3	X	290mm - 11 7/16"	10D - 22.4 x 27.0
F-350					
V8 4.7L (286") 4Vel	65-88	EJ-F28A4		280mm - 11"	10D - 22.4 x 27.0
V8 4.7L (286") 4Vel	89-91	EJ-F28A4		280mm - 11"	10D - 22.4 x 27.0
L6 4.9L (300") (Accionamiento Hidráulico)	80-94				
L6 4.9L (300") (Accionamiento Hidráulico)	83-92				
V8 5.0L (302") 4Vel	65-88	EJ-F28A4		280mm - 11"	10D - 22.4 x 27.0
V8 5.0L (302") 4Vel	80-85				
V8 5.0L (302") 4Vel	89-91	EJ-F28A4		280mm - 11"	10D - 22.4 x 27.0
V8 5.0L (302") 4Vel	91-97				
V8 5.8L (351")	65-88	EJ-F28A4		280mm - 11"	10D - 22.4 x 27.0
V8 5.8L (351")	80-94				
V8 5.8L (351")	83-87				
V8 5.8L (351")	89-91	EJ-F28A4		280mm - 11"	10D - 22.4 x 27.0
V8 6.9L (420") Diesel (Versión 12")	83-87	EJ-F30C		301mm - 11 7/8"	10D - 22.4 x 27.0
V8 6.9L (420")	82-92				
V8 6.9L (420") Diesel	83-89				



DIÁMETRO CILINDRO ESCLAVO



DIÁMETRO CILINDRO MAESTRO

PRELLENADOS

COMENTARIOS

Continuación

	HE-360015	26.1mm - 33/32"	HM-350033	22.2mm - 7/8"	HJ-009005	
EC-F29A3			HM-350032	18.2mm - 23/32"	HJ-009017	Manguera de 120cm; Bomba Maestra mas CSC
	HE-037725	22.2mm - 7/8"	HM-039560	22.2mm - 7/8"		
	HE-037723	25.4mm - 1"				
EC-F23P3	HE-037723	25.4mm - 1"	HM-350033	22.2mm - 7/8"		
	HE-037723	25.4mm - 1"	HM-350033	22.2mm - 7/8"		
	HE-360014	21mm - 53/64"	HM-350032	18.2mm - 23/32"	HJ-009014	
EC-F29A3			HM-350032	18.2mm - 23/32"	HJ-009017	Manguera de 120cm; Bomba Maestra mas CSC
			HM-350135	18.2mm - 23/32"		
	HE-037725	22.2mm - 7/8"	HM-039560	22.2mm - 7/8"		
	HE-037723	25.4mm - 1"	HM-039560	22.2mm - 7/8"		
	HE-037723	25.4mm - 1"				
	HE-037723	25.4mm - 1"	HM-350033	22.2mm - 7/8"		
	HE-360014	21mm - 53/64"	HM-350032	18.2mm - 23/32"	HJ-009014	
EC-F29A3			HM-350032	18.2mm - 23/32"	HJ-009017	Manguera de 120cm; Bomba Maestra mas CSC
			HM-350135	18.2mm - 23/32"		
	HE-360015	26.1mm - 33/32"				
			HM-350134	18.2mm - 23/32"		
EC-F29A3			HM-350134	18.2mm - 23/32"		
			HM-350134	18.2mm - 23/32"		
EC-F29A3			HM-350134	18.2mm - 23/32"		
			HM-039894	22.2mm - 7/8"		
			HM-350065			
	HE-037723	25.4mm - 1"				
			HM-350065			
			HM-039894	22.2mm - 7/8"		
	HE-360014	21mm - 53/64"	HM-350032	18.2mm - 23/32"	HJ-009014	
			HM-350065			
	HE-037723	25.4mm - 1"				
			HM-039894	22.2mm - 7/8"		
	HE-037745	31.7mm - 1 1/4"				
			HM-350065			



FORD - PICK-UP / CAMIONETA

F-450 Super Duty					
V8 6.0L (368") Diesel, Super Duty (Autoajustable, Volante sólido incluido)	04-07	EJ-F33I		330mm - 13"	10D - 1 3/8"
V8 6.4L (368") Diesel, Super Duty (Autoajustable)	8-Oct	EJ-F33H		330mm - 13"	10D - 1 3/8"
V8 6.4L (368") Diesel, Super Duty (Autoajustable, Volante sólido incluido)	8-Oct	EJ-F33I		330mm - 13"	10D - 1 3/8"
V8 7.3L (444") Diesel, Power Stroke, 6Vel, Transm. WR-ZF	98-03	EJ-F33F		330mm - 13"	10D - 34.8
V8 7.3L (444") Diesel, Power Stroke, 6Vel, Transm. WR-ZF, (Conversión a volante sólido, volante incluido)	98-03	EJ-F33G		330mm - 13"	10D - 34.8
V8 7.5L (460") 4Vel	98-00	EJ-F31A		305mm - 12"	10D - 32.3
F-550 XL					
V10 6.8L (414") MPFI Tritón, 5Vel (Autoajustable)	97-98	EJ-F31C		302mm - 11 7/8"	10D - 1 1/4"
V10 6.8L (414") MPFI Tritón, 5Vel (Versión NO-Autoajustable)	97-98	EJ-F31CE		302mm - 11 7/8"	10D - 1 1/4"
F-550 Super Duty					
V8 6.0L (368") Diesel, Super Duty (Autoajustable)	04-07	EJ-F33H		330mm - 13"	10D - 1 3/8"
V8 6.0L (368") Diesel, Super Duty (Autoajustable, Volante sólido incluido)	04-07	EJ-F33I		330mm - 13"	10D - 1 3/8"
V8 6.4L (368") Diesel, Super Duty (Autoajustable)	08-10	EJ-F33H		330mm - 13"	10D - 1 3/8"
V8 6.4L (368") Diesel, Super Duty (Autoajustable, Volante sólido incluido)	08-10	EJ-F33I		330mm - 13"	10D - 1 3/8"
V10 6.8L (414") MPFI 5Vel (Autoajustable)	00-08	EJ-F31C		302mm - 11 7/8"	10D - 1 1/4"
V10 6.8L (414") MPFI 5Vel (Versión NO-Autoajustable)	00-08	EJ-F31CE		302mm - 11 7/8"	10D - 1 1/4"
Ranger					
L4 2.0L Diesel	83-84	EJ-F23S		225mm - 8 7/8"	23D - 23.1 x 26.1
L4 2.0L Diesel	87-93				
L4 2.0L	83-84	EJ-F23S		225mm - 8 7/8"	23D - 23.1 x 26.1
L4 2.0L (Con balero p/CSC)	85-87	EJ-F23N		225mm - 8 7/8"	23D - 23.1 x 26.1
L4 2.0L	85-87	EJ-F23N3	X	225mm - 8 7/8"	23D - 23.1 x 26.1
L4 2.0L (Con balero p/CSC)	88	EJ-F23P		225mm - 8 7/8"	23D - 23.1 x 26.1
L4 2.0L	88	EJ-F23P3	X	225mm - 8 7/8"	23D - 23.1 x 26.1
L4 2.2L Diesel	83-84				
L4 2.3L	83-84	EJ-F23S		225mm - 8 7/8"	23D - 23.1 x 26.1
L4 2.3L	83-84	EJ-F23S		225mm - 8 7/8"	23D - 23.1 x 26.1
L4 2.3L (Con balero p/CSC)	85-87	EJ-F23N		225mm - 8 7/8"	23D - 23.1 x 26.1
L4 2.3L	85-87	EJ-F23N3	X	225mm - 8 7/8"	23D - 23.1 x 26.1
L4 2.3L (Con balero p/CSC)	85-87	EJ-F23N		225mm - 8 7/8"	23D - 23.1 x 26.1
L4 2.3L	85-87	EJ-F23N3	X	225mm - 8 7/8"	23D - 23.1 x 26.1
L4 2.3L	88-91				
L4 2.3L (Con balero p/CSC)	88-92	EJ-F23P		225mm - 8 7/8"	23D - 23.1 x 26.1
L4 2.3L	88-92	EJ-F23P3	X	225mm - 8 7/8"	23D - 23.1 x 26.1
L4 2.3L (Con balero p/CSC)	92	EJ-F23P		225mm - 8 7/8"	23D - 23.1 x 26.1
L4 2.3L	92	EJ-F23P3	X	225mm - 8 7/8"	23D - 23.1 x 26.1
L4 2.3L (Con balero p/CSC)	92	EJ-F23P		225mm - 8 7/8"	23D - 23.1 x 26.1
L4 2.3L	92	EJ-F23P3	X	225mm - 8 7/8"	23D - 23.1 x 26.1
L4 2.3L (Con balero p/CSC)	93-94	EJ-F23Q		225mm - 8 7/8"	23D - 23.1 x 26.1
L4 2.3L	93-94	EJ-F23Q3	X	225mm - 8 7/8"	23D - 23.1 x 26.1
L4 2.3L (Con balero p/CSC)	93-95	EJ-F23Q		225mm - 8 7/8"	23D - 23.1 x 26.1
L4 2.3L	93-95	EJ-F23Q3	X	225mm - 8 7/8"	23D - 23.1 x 26.1
L4 2.3L	93-95				
L4 2.3L 4Vel (Con balero p/CSC) (Autoajustable)	96-04	EJ-F23D		229mm - 9"	23D - 23.1 x 26.1
L4 2.3L 4Vel (Autoajustable)	96-04	EJ-F23D3	X	229mm - 9"	23D - 23.1 x 26.1



DIÁMETRO CILINDRO ESCLAVO



DIÁMETRO CILINDRO MAESTRO

PRELLENADOS

COMENTARIOS

Continuación

Continuación

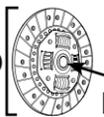
	HE-360109	21mm - 53/64"			
	HE-360108	21mm - 53/64"	HM-039894	22.2mm - 7/8"	HJ-003021 Manguera 168cm
	HE-360108	21mm - 53/64"	HM-039894	22.2mm - 7/8"	HJ-003021 Manguera 168cm
	HE-360109	21mm - 53/64"			
	HE-360109	21mm - 53/64"			
	HE-360109	21mm - 53/64"			
	HE-360109	21mm - 53/64"			
	HE-360109	21mm - 53/64"	HM-350135	18.2mm - 23/32"	
	HE-360109	21mm - 53/64"	HM-350135	18.2mm - 23/32"	
			HM-039573	19mm - 3/4"	
	HE-037723	25.4mm - 1"	HM-039904	19mm - 3/4"	
			HM-039904	19mm - 3/4"	
EC-F23N3			HM-039904	19mm - 3/4"	
EC-F23P3			HM-039896	22.2mm - 7/8"	HJ-009008 Bomba Maestra mas CSC
	HE-037726	25.4mm - 1"			
	HE-037725	22.2mm - 7/8"	HM-039573	19mm - 3/4"	
	HE-037723	25.4mm - 1"	HM-039904	19mm - 3/4"	
			HM-039573	19mm - 3/4"	
EC-F23N3			HM-039573	19mm - 3/4"	
			HM-039904	19mm - 3/4"	
EC-F23N3			HM-039904	19mm - 3/4"	
EC-F23P3			HM-039896	22.2mm - 7/8"	HJ-009008 Bomba Maestra mas CSC
			HM-039896	22.2mm - 7/8"	
EC-F23P3			HM-039896	22.2mm - 7/8"	
			HM-350035	19mm - 3/4"	
EC-F23P3			HM-350035	19mm - 3/4"	
			HM-350037	19mm - 3/4"	
EC-F23P3			HM-350037	19mm - 3/4"	HJ-009012 Bomba Maestra mas CSC
			HM-350054	15.8mm - 5/8"	
EC-F29A3			HM-350054	15.8mm - 5/8"	HJ-009016 Bomba Maestra mas CSC
EC-F29A3			HM-350070	16.2mm - 41/64"	HJ-009055 Bomba Maestra mas CSC
EC-F29A3					

01

NÚMERO DE PARTE

CSC

DIÁMETRO



ESTRIADO

APLICACIÓN

FORD - PICK-UP / CAMIONETA

Ranger

L4 2.3L 4Vel (Con balero p/CSC) (Versión NO-Autoajustable)	96-04	EJ-F23DE		229mm - 9"	23D - 23.1 x 26.1
L4 2.3L 4Vel (Versión NO-Autoajustable)	96-04	EJ-F23DE3	X	229mm - 9"	23D - 23.1 x 26.1
L4 2.3L 5Vel (Con balero p/CSC) (Autoajustable)	02- >>	EJ-F23D		229mm - 9"	23D - 23.1 x 26.1
L4 2.3L 5Vel (Autoajustable)	02->>	EJ-F23D3	X	229mm - 9"	23D - 23.1 x 26.1
L4 2.3L 5Vel (Con balero p/CSC) (Versión NO-Autoajustable)	02->>	EJ-F23DE		229mm - 9"	23D - 23.1 x 26.1
L4 2.3L 5Vel (Versión NO-Autoajustable)	02- >>	EJ-F23DE3	X	229mm - 9"	23D - 23.1 x 26.1
L4 2.5L (Con balero p/CSC) (Autoajustable)	98-01	EJ-F23D		229mm - 9"	23D - 23.1 x 26.1
L4 2.5L (Autoajustable)	98-01	EJ-F23D3	X	229mm - 9"	23D - 23.1 x 26.1
L4 2.5L	01				
L4 2.5L (Con balero p/CSC) (Versión NO-Autoajustable)	96-04	EJ-F23DE		229mm - 9"	23D - 23.1 x 26.1
L4 2.5L (Versión NO-Autoajustable)	96-04	EJ-F23DE3	X	229mm - 9"	23D - 23.1 x 26.1
V6 2.8L	83-84	EJ-F23S		225mm - 8 7/8"	23D - 23.1 x 26.1
V6 2.8L	83-85	EJ-F23S		225mm - 8 7/8"	23D - 23.1 x 26.1
V6 2.9L (Con balero p/CSC)	86-87				
V6 2.9L	88-91				
V6 2.9L (Con balero p/CSC)	88-92	EJ-F23P		225mm - 8 7/8"	23D - 23.1 x 26.1
V6 2.9L	88-92	EJ-F23P3	X	225mm - 8 7/8"	23D - 23.1 x 26.1
L4 2.9L (Con balero p/CSC)	92	EJ-F23P		225mm - 8 7/8"	23D - 23.1 x 26.1
L4 2.9L	92	EJ-F23P3	X	225mm - 8 7/8"	23D - 23.1 x 26.1
L4 3.0L (Con balero p/CSC)	93-94	EJ-F23Q		225mm - 8 7/8"	23D - 23.1 x 26.1
L4 3.0L	93-94	EJ-F23Q3	X	225mm - 8 7/8"	23D - 23.1 x 26.1
V6 3.0L (Con balero p/CSC)	93-95	EJ-F23Q		225mm - 8 7/8"	23D - 23.1 x 26.1
V6 3.0L	93-95	EJ-F23Q3	X	225mm - 8 7/8"	23D - 23.1 x 26.1
L4 3.0L	95-97				
L4 3.0L	01-08				
V6 4.0L (243") (Con balero p/CSC)	90	EJ-F25D		252mm - 9 15/16"	23D - 23.1 x 26.1
V6 4.0L (243")	90	EJ-F25D3	X	252mm - 9 15/16"	23D - 23.1 x 26.1
V6 4.0L (243") (Con balero p/CSC)	90-92	EJ-F25D		252mm - 9 15/16"	23D - 23.1 x 26.1
V6 4.0L (243")	90-92	EJ-F25D3	X	252mm - 9 15/16"	23D - 23.1 x 26.1
V6 4.0L (243")	91-92				
V6 4.0L (243")	93-94	EJ-F25E		252mm - 9 15/16"	23D - 23.1 x 26.1
V6 4.0L (243")	93-94	EJ-F25E3	X	252mm - 9 15/16"	23D - 23.1 x 26.1
V6 4.0L (243") (Con balero p/CSC)	93-97	EJ-F25E		252mm - 9 15/16"	23D - 23.1 x 26.1
V6 4.0L (243")	93-97	EJ-F25E3	X	252mm - 9 15/16"	23D - 23.1 x 26.1
L4 4.0L	95-97				
V6 4.0L (243") (Autoajustable)	01-08	EJ-MA26A		257mm - 10 1/8"	23D - 23.1 x 26.1

Ranger XL

L4 2.3L (Con balero p/CSC)	88-92	EJ-F23P		225mm - 8 7/8"	23D - 23.1 x 26.1
L4 2.3L	88-92	EJ-F23P3	X	225mm - 8 7/8"	23D - 23.1 x 26.1
L4 2.3L 5Vel (Con balero p/CSC) (Autoajustable)	96-97	EJ-F23D		229mm - 9"	23D - 23.1 x 26.1
L4 2.3L 5Vel (Autoajustable)	96-97	EJ-F23D3	X	229mm - 9"	23D - 23.1 x 26.1
L4 2.3L (Con balero p/CSC) (Versión NO-Autoajustable)	96-04	EJ-F23DE		229mm - 9"	23D - 23.1 x 26.1
L4 2.3L (Versión NO-Autoajustable)	96-04	EJ-F23DE3	X	229mm - 9"	23D - 23.1 x 26.1
L4 2.3L (Con balero p/CSC) (Autoajustable)	02->>	EJ-F23D		229mm - 9"	23D - 23.1 x 26.1
L4 2.3L 5Vel (Autoajustable)	02->>	EJ-F23D3	X	229mm - 9"	23D - 23.1 x 26.1
L4 2.3L (Con Balero p/CSC) (Versión NO-Autoajustable)	02->>	EJ-F23DE		229mm - 9"	23D - 23.1 x 26.1
L4 2.3L (Versión NO-Autoajustable)	02->>	EJ-F23DE3	X	229mm - 9"	23D - 23.1 x 26.1
L4 2.5L (Con balero p/CSC) (Autoajustable)	98-01	EJ-F23D		229mm - 9"	23D - 23.1 x 26.1



DIÁMETRO CILINDRO ESCLAVO



DIÁMETRO CILINDRO MAESTRO

PRELLENADOS

COMENTARIOS

Continuación

Continuación

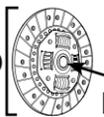
EC-F29A3					
EC-F29A3		HM-800019	15.8mm - 5/8"		
EC-F29A3		HM-800019	15.8mm - 5/8"		
EC-F29A3		HM-800019	15.8mm - 5/8"		
EC-F29A3		HM-800019	15.8mm - 5/8"		
EC-F29A3		HM-800019	15.8mm - 5/8"		
EC-F29A3		HM-800019	15.8mm - 5/8"		
EC-F29A3		HM-039573	19mm - 3/4"		
EC-F29A3		HM-039904	19mm - 3/4"		
EC-F29A3		HM-039573	19mm - 3/4"		
EC-F23P3		HM-039896	22.2mm - 7/8"	HJ-009008	Bomba Maestra mas CSC
EC-F23P3		HM-039896	22.2mm - 7/8"		
EC-F23P3		HM-039896	22.2mm - 7/8"		
EC-F23P3		HM-350037	19mm - 3/4"		
EC-F23P3		HM-350037	19mm - 3/4"	HJ-009012	Bomba Maestra mas CSC
EC-F29A3		HM-350054	15.8mm - 5/8"		
EC-F29A3		HM-350054	15.8mm - 5/8"	HJ-009016	Bomba Maestra mas CSC
EC-F29A3		HM-350055	15.8mm - 5/8"		
EC-F29A3		HM-350055	15.8mm - 5/8"	HJ-009015	Bomba Maestra mas CSC
EC-F29A3		HM-350070	16.2mm - 41/64"		
EC-F29A3		HM-800019	15.8mm - 5/8"		
EC-F29A3		HM-039896	22.2mm - 7/8"		
EC-F29A3		HM-039896	22.2mm - 7/8"		
EC-F23P3					
EC-F23P3					
EC-F23P3		HM-039904	19mm - 3/4"	HJ-009013	Bomba Maestra mas CSC
EC-F23P3		HM-350055	15.8mm - 5/8"		
EC-F29A3		HM-350055	15.8mm - 5/8"	HJ-009015	Bomba Maestra mas CSC
EC-F29A3					
EC-F29A3		HM-350070	16.2mm - 41/64"		
EC-F29A3		HM-800019	15.8mm - 5/8"		
EC-F23P3					
EC-F29A3					
EC-F29A3					
EC-F29A3					
EC-F29A3					

01

 NÚMERO
 DE PARTE

CSC

DIÁMETRO



ESTRIADO

APLICACIÓN

HONDA - AUTOMÓVIL
Civic / Coupé / Sedán / EX / LX

L4 1.7L VTEC-E, OHC 5Vel	01-05	EJ-H21B		212mm - 8 5/16"	20D - 20.0 x 22.0
L4 1.8L (140HP)	06-07	EJ-H22C		215mm - 8 7/16"	20D - 19.8 x 22.3

Civic Del Sol

L4 1.5L	93-94	EJ-H21B		212mm - 8 5/16"	20D - 20.0 x 22.0
L4 1.5L	97	EJ-H21B		212mm - 8 5/16"	20D - 20.0 x 22.0
L4 1.6L	93-95	EJ-H21B		212mm - 8 5/16"	20D - 20.0 x 22.0

Civic SIR

L4 1.6L VTEC, OHC (160HP)	99-00	EJ-H22B		220mm - 8 11/16"	24D - 23.0 x 25.6
---------------------------	-------	---------	--	------------------	-------------------

CR-X

L4 1.3L	84	EJ-H19A		190mm - 7 1/2"	19D - 18 x 20.3
L4 1.5L	84-87	EJ-H19A		190mm - 7 1/2"	19D - 18 x 20.3
L4 1.5L	90-91	EJ-H21C		212mm - 8 5/16"	20D - 20.0 x 22.0
L4 1.5L	92-95	EJ-H21B		212mm - 8 5/16"	20D - 20.0 x 22.0
L4 1.6L	92-95	EJ-H21B		212mm - 8 5/16"	20D - 20.0 x 22.0
L4 1.6L	89	EJ-H21C		212mm - 8 5/16"	20D - 20.0 x 22.0

Prelude

L4 1.8L	79-82				
L4 2.0L	84-87	EJ-H21A		214mm - 8 7/16"	21D - 20.0 x 22.0
L4 2.0L	88-91				
L4 2.1L	90-91				
L4 2.2L	92-01				
L4 2.3L	92-96				

CR-V

L4 1.8L	97-01				
L4 2.0L	97-01				

Passport

L4 2.6L	94-97	EJ-H24A		240mm - 9 7/16"	24D - 23.0 x 25.6
V6 3.2L	94-98	EJ-IS26A		263mm - 10 3/8"	24D - 25.4
V6 3.2L	98-00	EJ-IS26A		263mm - 10 3/8"	24D - 25.4
V6 3.2L	01-02	EJ-IS26A		263mm - 10 3/8"	24D - 25.4
V6 3.2L	01-02	EJ-IS26A		263mm - 10 3/8"	24D - 25.4

HYUNDAI
Accent

L4 1.5L	95-96	EJ-D20C		200mm - 7 7/8"	20D - 19.8 x 22.5
L4 1.5L	97-02	EJ-D20C		200mm - 7 7/8"	20D - 19.8 x 22.5
L4 1.6L	01-05	EJ-D22F		215mm - 8 7/16"	20D - 19.7x22.3

Elantra

L4 1.6L	92-95	EJ-D20C		200mm - 7 7/8"	20D - 19.8 x 22.5
L4 1.8L	93-95	EJ-D20C		200mm - 7 7/8"	20D - 19.8 x 22.5

Excel

L4 1.5L	90-94	EJ-D20C		200mm - 7 7/8"	20D - 19.8 x 22.5
---------	-------	---------	--	----------------	-------------------

Pony

L4 1.6L	91-92				
---------	-------	--	--	--	--

Scoupe

L4 1.5L	91-92	EJ-D20C		200mm - 7 7/8"	20D - 19.8 x 22.5
L4 1.5L	93-95	EJ-D20C		200mm - 7 7/8"	20D - 19.8 x 22.5

Sonata

L4 2.0L	92-98				
L4 2.4L	89-91				


 DIÁMETRO
 CILINDRO
 ESCLAVO

 DIÁMETRO
 CILINDRO
 MAESTRO

PRELLENADOS

COMENTARIOS

Continuación

Continuación

HM-800001

HE-360025

19mm - 3/4"

HM-039903

15.8mm - 5/8"

HE-360025

19mm - 3/4"

HM-039903

15.8mm - 5/8"

HE-360025

19mm - 3/4"

HM-039903

15.8mm - 5/8"

HE-360025

19mm - 3/4"

HM-039903

15.8mm - 5/8"

HE-037500

19mm - 3/4"

HE-037818

19mm - 3/4"

HM-039781

15.8mm - 5/8"

HE-037818

19mm - 3/4"

HM-039781

15.8mm - 5/8"

HE-037889

19mm - 3/4"

HM-039836

15.8mm - 5/8"

HE-037889

19mm - 3/4"

HM-039836

15.8mm - 5/8"

HE-360025

19mm - 3/4"

HM-350142

HE-037889

19mm - 3/4"

HM-039804

15.8mm - 5/8"

HE-360033

22.2mm - 7/8"

HM-039804

15.8mm - 5/8"

HE-037889

19mm - 3/4"

HM-039804

15.8mm - 5/8"

HE-360033

22.2mm - 7/8"

HM-039804

15.8mm - 5/8"

HM-350227

HE-360041

20.6mm - 13/16"

HM-350105

18.2mm - 23/32"

HE-360041

20.6mm - 13/16"

HE-037831

20.6mm - 13/16"

HM-350099

15.8mm - 5/8"

HE-037831

20.6mm - 13/16"

HM-350099

15.8mm - 5/8"

HE-037831

20.6mm - 13/16"

HM-039909

15.8mm - 5/8"

HE-037831

20.6mm - 13/16"

HM-350099

15.8mm - 5/8"

HE-037831

20.6mm - 13/16"

HM-350099

15.8mm - 5/8"

HE-360041

20.6mm - 13/16"

HE-037831

20.6mm - 13/16"

HE-037831

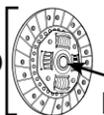
20.6mm - 13/16"

01

NÚMERO
DE PARTE

CSC

DIÁMETRO



ESTRIADO

APLICACIÓN

ISUZU - PICK-UP / CAMIONETA

Rodeo					
L4 2.6L 2WD Transmisión Borg-Warner	91-92				
L4 2.6L 4WD Transmisión Borg-Warner	91-92				
L4 2.6L	93-97	EJ-IS24A		240mm - 9 7/16"	24D - 23.0 x 25.6
L4 2.6L 4X2	90-93	EJ-IS24A		240mm - 9 7/16"	24D - 23.0 x 25.6
L4 2.6L 4X4	90-93	EJ-IS24A		240mm - 9 7/16"	24D - 23.0 x 25.6
L4 2.6L (Clutch de jalón)	93-97	EJ-IS26A		263mm - 10 3/8"	24D - 25.4
V6 3.1L Transmisión Borg-Warner	91-92	EJ-GM23E		232mm - 9 1/8"	14D - 22.0 x 25.0
V6 3.2L	93-99	EJ-H24A		240mm - 9 7/16"	24D - 23.0 x 25.6
V6 3.2L Transmisión MUA (Clutch de jalón)	93-94	EJ-IS26A		263mm - 10 3/8"	24D - 25.4
V6 3.2L Transmisión MUA (Clutch de jalón)	95-97	EJ-IS26A		263mm - 10 3/8"	24D - 25.4
V6 3.2L Transmisión Borg-Warner (Clutch de jalón)	95-97	EJ-IS26A		263mm - 10 3/8"	24D - 25.4
V6 3.2L Transmisión MUA (Clutch de jalón)	98-99	EJ-IS26A		263mm - 10 3/8"	24D - 25.4
V6 3.2L Transmisión Borg-Warner (Clutch de jalón)	98-99	EJ-IS26A		263mm - 10 3/8"	24D - 25.4
V6 3.2L (Clutch de jalón)	00-04	EJ-IS26A		263mm - 10 3/8"	24D - 25.4

Trooper

L4 1.9L	84-85	EJ-GM22A		215mm - 8 7/16"	24D - 23.0 x 25.6
L4 2.2L Turbo, Diesel	84	EJ-GM22A		215mm - 8 7/16"	24D - 23.0 x 25.6
L4 2.2L Turbo, Diesel	86-87	EJ-GM22A		215mm - 8 7/16"	24D - 23.0 x 25.6
L4 2.3L	86-87	EJ-GM22A		215mm - 8 7/16"	24D - 23.0 x 25.6
L4 2.6L	87-92	EJ-IS24A		240mm - 9 7/16"	24D - 23.0 x 25.6
V6 2.8L	89-91				
V6 3.2L (Clutch de jalón)	92-97	EJ-IS26A		263mm - 10 3/8"	24D - 25.4
V6 3.5L	98-02				

ISUZU - CAMION LIGERO

ELF 200 / 300

L4 3.0L Turbo Diesel	09->>	EJ-IS30A		300mm - 11 13/16"	14D - 29.0 x 35.2
----------------------	-------	----------	--	-------------------	-------------------

ELF 400 / 450 / 550 / 600

L4 5.2L Turbo Diesel (190HP) 6Vel (Disco Pasta Ceramética)	05->>	EJ-IS33AC		330mm - 13"	14D - 29.0 x 35.2
------------------------------------------------------------	-------	-----------	--	-------------	-------------------

JEEP

Cherokee / Grand Cherokee

L4 2.5L (106HP)	83-86				
L4 2.5L (106HP)	97-00				
L4 2.5L (106HP)	98-02				
L6 4.0L (242")	87-88	EJ-D26D	X	264mm - 10 7/16"	10D - 23.2 x 28.8
L6 4.0L (242")	89-92	EJ-D26A	X	264mm - 10 7/16"	10D - 23.2 x 28.8
L6 4.0L (242")	93	EJ-D26B	X	264mm - 10 7/16"	10D - 23.2 x 28.8
L4 4.0L (106HP)	97-00				
L6 4.0L (242")	98-02				

Comanche

L4 2.5L (106HP)	87-92	EJ-D23M	X	232mm - 9 1/8"	14D - 22.0 x 25.0
L6 4.0L (242")	87-89	EJ-D26D	X	264mm - 10 7/16"	10D - 23.2 x 28.8
L6 4.0L (242")	89-92	EJ-D26A	X	264mm - 10 7/16"	10D - 23.2 x 28.8
L6 4.2L (258")	87-88	EJ-D26D	X	264mm - 10 7/16"	10D - 23.2 x 28.8

Gladiator

L4 2.5L (106HP)	87-92	EJ-D23M	X	232mm - 9 1/8"	14D - 22.0 x 25.0
L6 2.8L	85-86	EJ-D23I		232mm - 9 1/8"	14D - 22.0 x 25.0
L6 4.0L (242")	93	EJ-D26B	X	264mm - 10 7/16"	10D - 23.2 x 28.8

DIÁMETRO
CILINDRO
ESCLAVODIÁMETRO
CILINDRO
MAESTRO

PRELLENADOS

COMENTARIOS

Continuación

Continuación

	HE-037833	22.2mm - 7/8"	HM-039804	15.8mm - 5/8"	
	HE-037834	22.2mm - 7/8"	HM-039804	15.8mm - 5/8"	
			HM-039804	15.8mm - 5/8"	
	HE-360033	22.2mm - 7/8"	HM-039804	15.8mm - 5/8"	
	HE-360032	19mm - 3/4"			
			HM-039804	15.8mm - 5/8"	
			HM-039804	15.8mm - 5/8"	
	HE-360033	22.2mm - 7/8"	HM-039804	15.8mm - 5/8"	
			HM-039804	15.8mm - 5/8"	
	HE-360033	22.2mm - 7/8"			
	HE-360033	22.2mm - 7/8"			
	HE-037834	22.2mm - 7/8"	HM-039804	15.8mm - 5/8"	
	HE-037834	22.2mm - 7/8"	HM-039794	15.8mm - 5/8"	
	HE-360033	22.2mm - 7/8"	HM-039804	15.8mm - 5/8"	
	HE-360033	22.2mm - 7/8"			



APLICACIÓN	NÚMERO DE PARTE	CSC	DIÁMETRO	ESTRIADO
JEEP				
Jeep				
L4 2.5L	84-86	EJ-D23T	232mm - 9 1/8"	14D - 22.0 x 25.0
L6 4.0L (242")	86	EJ-D26C	264mm - 10 7/16"	10D - 23.2 x 28.8
L6 4.2L (258")	86	EJ-D26C	264mm - 10 7/16"	10D - 23.2 x 28.8
L6 4.2L (258")	89-90	EJ-D26A	X	264mm - 10 7/16"
Liberty				
L4 2.4L	02-05	EJ-D23V	229mm - 9"	19D - 22.6x25.3
V6 3.7L (225") (210HP)	00-04	EJ-D26G	265mm - 10 7/16"	10D - 1 1/8"
Serie J				
L4 2.5L (106HP)	81			
L4 2.5L (106HP)	87-92	EJ-D23M	X	232mm - 9 1/8"
L6 2.8L	86	EJ-D23I		232mm - 9 1/8"
Wagoneer				
L4 2.5L (106HP)	84-86			
L6 4.0L (242")	89-90	EJ-D26A	X	264mm - 10 7/16"
L6 4.0L (258")	87-89	EJ-D26D	X	264mm - 10 7/16"
Wrangler				
L4 2.4L OHV	02-06	EJ-D23V		229mm - 9"
L4 2.5L (106HP)	87-90	EJ-D23M	X	232mm - 9 1/8"
L4 2.5L (106HP)	87-92	EJ-D23M	X	232mm - 9 1/8"
L4 2.5L (106HP)	91-95			
L4 2.5L (106HP)	97-06			
L4 2.5L (106HP)	98-02			
L6 4.0L (242") OHV	91-95			
L6 4.0L (242") OHV	93	EJ-D26B	X	264mm - 10 7/16"
L6 4.0L (242")	98-02			
L4 4.0L (242")	97-06			
L6 4.2L (258")	87-89	EJ-D26D	X	264mm - 10 7/16"
L6 4.2L (258")	87-90			
Wrangler Sahara				
L4 2.5L (106HP)	87-90	EJ-D23M	X	232mm - 9 1/8"
L4 2.5L (106HP)	91			
L4 2.5L (106HP)	97-04			
L6 4.0L (242") OHV	91-95			
L6 4.0L (242") MPFI OHV 5Vel	98-07	EJ-D27J		264mm - 10 7/16"
L6 4.2L (258")	87-90			
Wrangler SE				
L4 2.5L (106HP)	91			
L4 2.5L MPFI OHV 5Vel	94-03	EJ-D23J	X	232mm - 9 1/8"
L6 4.0L (242") OHV	94-95			
YJ				
L4 2.5L (106HP)	87-92	EJ-D23M	X	232mm - 9 1/8"
L6 4.0L (242")	89-92	EJ-D26A	X	264mm - 10 7/16"
L6 4.2L (258")	87-89	EJ-D26D	X	264mm - 10 7/16"
KIA - AUTOMÓVIL				
Sephia				
L4 1.6L	96-97			
L4 1.8L	95-01	EJ-MA23D		225mm - 8 7/8"
Spectra				
L4 1.8L	00-04	EJ-MA23D		225mm - 8 7/8"



DIÁMETRO CILINDRO ESCLAVO



DIÁMETRO CILINDRO MAESTRO

PRELLENADOS

COMENTARIOS

Continuación

DIÁMETRO CILINDRO ESCLAVO	DIÁMETRO CILINDRO MAESTRO	PRELLENADOS	COMENTARIOS
		HM-800012	20.6mm - 13/16"
		HM-800012	20.6mm - 13/16"
EC-D26A			
	HE-037792	22.2mm - 7/8"	
EC-D23M			
		HM-800012	20.6mm - 13/16"
		HM-039723	19mm - 3/4"
EC-D26A		HM-039645	17.8mm - 45/64"
EC-D26D		HM-039645	17.8mm - 45/64"
EC-D23M		HM-039644	19mm - 3/4"
EC-D23M		HM-350005	17.8mm - 45/64"
	HE-360047	21mm - 53/64"	HM-350007 17.8mm - 45/64" HJ-009002
	HE-360047	21mm - 53/64"	HM-350104 18.2mm - 23/32" HJ-009018
	HE-360047	21mm - 53/64"	HM-350007 17.8mm - 45/64" HJ-009002
	HE-360047	21mm - 53/64"	HM-350007 17.8mm - 45/64" HJ-009002
EC-D23J			
	HE-360047	21mm - 53/64"	HM-350007 17.8mm - 45/64" HJ-009002
	HE-360047	21mm - 53/64"	HM-350104 18.2mm - 23/32" HJ-009018
EC-D26D			
		HM-039645	17.8mm - 45/64"
		HM-039644	19mm - 3/4"
EC-D23M		HM-039644	19mm - 3/4"
	HE-360047	21mm - 53/64"	HM-350007 17.8mm - 45/64" HJ-009002
	HE-360047	21mm - 53/64"	HM-350104 18.2mm - 23/32" HJ-009018
	HE-360047	21mm - 53/64"	HM-350007 17.8mm - 45/64" HJ-009002
		HM-039644	19mm - 3/4"
	HE-360047	21mm - 53/64"	HM-350007 17.8mm - 45/64" HJ-009002
EC-D23J			
		HM-350007	17.8mm - 45/64"
EC-D23M		HM-350005	17.8mm - 45/64"
EC-D26A	HE-037793	22.2mm - 7/8"	HM-039738 17.8mm - 45/64"
EC-D26D			HM-350005 17.8mm - 45/64"
	HE-360011	19mm - 3/4"	



KIA - CAMIONETA

Sportage

L4 2.0L	95-97	EJ-MA23D		225mm - 8 7/8"	22D - 22.4 x 24.4
L4 2.0L	98-02	EJ-MA23D		225mm - 8 7/8"	22D - 22.4 x 24.4

LEXUS

ES

V6 3.0L	92-93				
---------	-------	--	--	--	--

SC

V6 3.0L	92-97	EJ-TY24C		236mm - 9 1/4"	21D - 25.5 x 29.7
---------	-------	----------	--	----------------	-------------------

MAZDA - AUTOMÓVIL

323

L4 1.6L Turbo	87-89	EJ-MA23D		225mm - 8 7/8"	22D - 22.4 x 24.4
L4 1.6L	90-94				

6

V6 2.3L	03-08				
---------	-------	--	--	--	--

626

L4 2.0L Gasolina, No Turbo	79-80				
L4 2.0L Diesel, No Turbo	83-87	EJ-MA23D		225mm - 8 7/8"	22D - 22.4 x 24.4
L4 2.0L Gasolina, No Turbo	83-87	EJ-MA23D		225mm - 8 7/8"	22D - 22.4 x 24.4
L4 2.0L Turbo	86-87	EJ-MA23E		225mm - 8 7/8"	22D - 22.4 x 24.4
L4 2.0L	86				
L4 2.0L	93-02				
L4 2.2L No Turbo	88-92	EJ-MA23D		225mm - 8 7/8"	22D - 22.4 x 24.4
L4 2.2L Turbo con ABS	88-92	EJ-MA24A		240mm - 9 7/16"	23D - 23 x 26
L4 2.2L Turbo sin ABS	88-92	EJ-MA24A		240mm - 9 7/16"	23D - 23 x 26
V6 2.5L	93-02	EJ-F23F		225mm - 8 7/8"	22D - 22.4 x 24.4

929

V6 3.0L	88-91	EJ-MA24A		240mm - 9 7/16"	23D - 23 x 26
---------	-------	----------	--	-----------------	---------------

GLC

L4 1.6L Turbo, 4x4	88-89	EJ-MA23D		225mm - 8 7/8"	22D - 22.4 x 24.4
--------------------	-------	----------	--	----------------	-------------------

MX-3

L4 1.6L	92-95				
V6 1.8L	92-93	EJ-F23H		215mm - 8 7/16"	22D - 22.4 x 24.4
V6 1.8L	94-95	EJ-MA23D		225mm - 8 7/8"	22D - 22.4 x 24.4

MX-6

L4 2.0L Gasolina, No Turbo	79-80				
L4 2.0L	83-87	EJ-MA23D		225mm - 8 7/8"	22D - 22.4 x 24.4
L4 2.0L	93-97				
L4 2.2L	88-89	EJ-MA23D		225mm - 8 7/8"	22D - 22.4 x 24.4
L4 2.2L	88-92	EJ-MA23D		225mm - 8 7/8"	22D - 22.4 x 24.4
V6 2.5L	93-97	EJ-F23F		225mm - 8 7/8"	22D - 22.4 x 24.4

RX-7

ROT 1.1L	79	EJ-MA22E		215mm - 8 7/16"	22D - 22.3 x 24.0
ROT 1.1L	80	EJ-MA22E		215mm - 8 7/16"	22D - 22.3 x 24.0
ROT 1.1L	81-82	EJ-MA22E		215mm - 8 7/16"	22D - 22.3 x 24.0
ROT 1.1L	83				
ROT 1.3L Excepto Turbo	86-91				
ROT 1.3L Turbo	87-88	EJ-MA24A		240mm - 9 7/16"	23D - 23 x 26
ROT 1.3L Turbo	90-91				



DIÁMETRO CILINDRO ESCLAVO



DIÁMETRO CILINDRO MAESTRO

PRELLENADOS

COMENTARIOS

	HE-360091				
	HE-360091		HM-350128		
			HM-039908	15.8mm - 5/8"	
	HE-360011	19mm - 3/4"	HM-039820	15.8mm - 5/8"	
	HE-900050				
	HE-037399	19mm - 3/4"			
	HE-037629	19mm - 3/4"			
	HE-360018	19mm - 3/4"	HM-039937	15.8mm - 5/8"	
	HE-037828	19mm - 3/4"	HM-039802	15.8mm - 5/8"	
			HM-039803	15.8mm - 5/8"	
			HM-039802	15.8mm - 5/8"	
	HE-360018	19mm - 3/4"	HM-039937	15.8mm - 5/8"	
	HE-360011	19mm - 3/4"	HM-039820	15.8mm - 5/8"	
	HE-360018	19mm - 3/4"	HM-039820	15.8mm - 5/8"	
			HM-039820	15.8mm - 5/8"	
	HE-037399	19mm - 3/4"			
	HE-360018	19mm - 3/4"	HM-039937	15.8mm - 5/8"	
	HE-037903	19mm - 3/4"			
	HE-037828	19mm - 3/4"	HM-039802	15.8mm - 5/8"	
	HE-360018	19mm - 3/4"	HM-039937	15.8mm - 5/8"	
			HM-039373	15.8mm - 5/8"	
			HM-039374	15.8mm - 5/8"	
			HM-039374	15.8mm - 5/8"	
			HM-039821	15.8mm - 5/8"	
			HM-039821	15.8mm - 5/8"	
			HM-039821	15.8mm - 5/8"	



MAZDA - PICK-UP / CAMIONETA

MPV

L4 2.6L 4X2, 4X4	88-91	EJ-MA25A		250mm - 9 13/16"	23D - 23.5 x 26.5
L4 3.0L 4X2, 4X4	88-91	EJ-MA25A		250mm - 9 13/16"	23D - 23.5 x 26.5

Navajo

V6 4.0L (242") (Con balero p/CSC)	91	EJ-F25D		252mm - 9 15/16"	23D - 23.1 x 26.1
V6 4.0L (242")	91	EJ-F25D3	X	252mm - 9 15/16"	23D - 23.1 x 26.1
V6 4.0L (242") (Con balero p/CSC)	92	EJ-F25D		252mm - 9 15/16"	23D - 23.1 x 26.1
V6 4.0L (242")	92	EJ-F25D3	X	252mm - 9 15/16"	23D - 23.1 x 26.1
V6 4.0L (242") (Con balero p/CSC)	93-94	EJ-F25E		252mm - 9 15/16"	23D - 23.1 x 26.1
V6 4.0L (242")	93-94	EJ-F25E3	X	252mm - 9 15/16"	23D - 23.1 x 26.1

Serie B 1600

L4 1.6L	75-76				
L4 1.8L	77-78				

Serie B 2000

L4 2.0L	79-85	EJ-MA22E		215mm - 8 7/16"	22D - 22.3 x 24.0
L4 2.0L	86-87	EJ-MA23D		225mm - 8 7/8"	22D - 22.4 x 24.4

Serie B 2200

L4 2.2L	82-84				
L4 2.2L	87-93	EJ-MA23E		225mm - 8 7/8"	22D - 22.4 x 24.4
L4 2.2L	95				

Serie B 2300

L4 2.3L (Con balero p/CSC)	94	EJ-F23Q		225mm - 8 7/8"	23D - 23.1 x 26.1
L4 2.3L	94	EJ-F23Q3	X	225mm - 8 7/8"	23D - 23.1 x 26.1
L4 2.3L (Con balero p/CSC) (Autoajustable)	95-97	EJ-F23D		229mm - 9"	23D - 23.1 x 26.1
L4 2.3L (Autoajustable)	95-97	EJ-F23D3	X	229mm - 9"	23D - 23.1 x 26.1
L4 2.3L (Con balero p/CSC) (Versión NO-Autoajustable)	95-97	EJ-F23DE		229mm - 9"	23D - 23.1 x 26.1
L4 2.3L (Versión NO-Autoajustable)	95-97	EJ-F23DE3	X	229mm - 9"	23D - 23.1 x 26.1
L4 2.3L (Con balero p/CSC) (Autoajustable)	01-06	EJ-F23D		229mm - 9"	23D - 23.1 x 26.1
L4 2.3L (Autoajustable)	01-06	EJ-F23D3	X	229mm - 9"	23D - 23.1 x 26.1
L4 2.3L (Con balero p/CSC) (Versión NO-Autoajustable)	01-06	EJ-F23DE		229mm - 9"	23D - 23.1 x 26.1
L4 2.3L (Versión NO-Autoajustable)	01-06	EJ-F23DE3	X	229mm - 9"	23D - 23.1 x 26.1

Serie B 2500

L4 2.5L (Con balero p/CSC) (Autoajustable)	98-01	EJ-F23D		229mm - 9"	23D - 23.1 x 26.1
L4 2.5L (Autoajustable)	98-01	EJ-F23D3	X	229mm - 9"	23D - 23.1 x 26.1
L4 2.5L (Con balero p/CSC) (Versión NO-Autoajustable)	98-01	EJ-F23DE		229mm - 9"	23D - 23.1 x 26.1
L4 2.5L (Versión NO-Autoajustable)	98-01	EJ-F23DE3	X	229mm - 9"	23D - 23.1 x 26.1
L4 2.5L (Con balero p/CSC) (Autoajustable)	01-06	EJ-F23D		229mm - 9"	23D - 23.1 x 26.1
L4 2.5L (Autoajustable)	01-06	EJ-F23D3	X	229mm - 9"	23D - 23.1 x 26.1
L4 2.5L (Con balero p/CSC) (Versión NO-Autoajustable)	01-06	EJ-F23DE		229mm - 9"	23D - 23.1 x 26.1
L4 2.5L (Versión NO-Autoajustable)	01-06	EJ-F23DE3	X	229mm - 9"	23D - 23.1 x 26.1

Serie B 2600

L4 2.6L	87-89	EJ-MA24A		240mm - 9 7/16"	23D - 23 x 26
L4 2.6L FI	86-93	EJ-MA25A		250mm - 9 13/16"	23D - 23.5 x 26.5

Serie B 2600i

L4 2.6L	87-89	EJ-MA24A		240mm - 9 7/16"	23D - 23 x 26
L4 2.6L FI	86-93	EJ-MA25A		250mm - 9 13/16"	23D - 23.5 x 26.5

Serie B 3000

V6 3.0L (Con balero p/CSC)	94	EJ-F23Q		225mm - 8 7/8"	23D - 23.1 x 26.1
V6 3.0L	94	EJ-F23Q3	X	225mm - 8 7/8"	23D - 23.1 x 26.1
V6 3.0L (Con balero p/CSC) (Autoajustable)	95-96	EJ-F23D		229mm - 9"	23D - 23.1 x 26.1



DIÁMETRO CILINDRO ESCLAVO



DIÁMETRO CILINDRO MAESTRO

PRELLENADOS

COMENTARIOS

	HE-037904	19mm - 3/4"	HM-039823	15.8mm - 5/8"		
	HE-037904	19mm - 3/4"	HM-039823	15.8mm - 5/8"		
			HM-039904	19mm - 3/4"		
EC-F23P3			HM-039904	19mm - 3/4"		
			HM-350035	19mm - 3/4"		
EC-F23P3			HM-350035	19mm - 3/4"		
			HM-350055	15.8mm - 5/8"		
EC-F29A3			HM-350055	15.8mm - 5/8"	HJ-009015	Bomba Maestra mas CSC
			HM-039124	19mm - 3/4"		
	HE-037399	19mm - 3/4"				
	HE-037399	19mm - 3/4"	HM-039488	15.8mm - 5/8"		
	HE-037837	19mm - 3/4"	HM-039913	15.8mm - 5/8"		
	HE-037563	19mm - 3/4"	HM-039488	15.8mm - 5/8"		
	HE-037837	19mm - 3/4"	HM-039913	15.8mm - 5/8"		
	HE-037399	19mm - 3/4"	HM-039488	15.8mm - 5/8"		
			HM-350055	15.8mm - 5/8"		
EC-F29A3			HM-350055	15.8mm - 5/8"	HJ-009015	Bomba Maestra mas CSC
			HM-350070	16.2mm - 41/64"		
EC-F29A3			HM-350070	16.2mm - 41/64"	HJ-009055	Bomba Maestra mas CSC
			HM-350070	16.2mm - 41/64"		
EC-F29A3			HM-350070	16.2mm - 41/64"	HJ-009055	Bomba Maestra mas CSC
			HM-800019	15.8mm - 5/8"		
EC-F29A3			HM-800019	15.8mm - 5/8"		
			HM-800019	15.8mm - 5/8"		
EC-F29A3			HM-800019	15.8mm - 5/8"		
			HM-350070	16.2mm - 41/64"		
EC-F29A3			HM-350070	16.2mm - 41/64"	HJ-009055	Bomba Maestra mas CSC
			HM-350070	16.2mm - 41/64"		
EC-F29A3			HM-350070	16.2mm - 41/64"	HJ-009055	Bomba Maestra mas CSC
	HE-037836	19mm - 3/4"	HM-039913	15.8mm - 5/8"		
	HE-037907	19mm - 3/4"	HM-039913	15.8mm - 5/8"		
	HE-037836	19mm - 3/4"	HM-039913	15.8mm - 5/8"		
	HE-037907	19mm - 3/4"	HM-039913	15.8mm - 5/8"		
			HM-350055	15.8mm - 5/8"		
EC-F29A3			HM-350055	15.8mm - 5/8"	HJ-009015	Bomba Maestra mas CSC
			HM-350070	16.2mm - 41/64"		



MITSUBISHI - AUTOMÓVIL

Modelo	Año	CSC	DIÁMETRO	ESTRIADO
3000GT Spyder / VR-4				
V6 3.0L	91-99			
Eclipse				
L4 1.8L	89-94			
L4 1.8L	90			
L4 1.8L AWD	90-93			
L4 2.0L	90			
L4 2.0L Excepto Turbo (Modular)	95-99	EJ-D22C	220mm - 8 11/16"	17D - 23.8
L4 2.0L AWD	90-94			
L4 2.0L AWD	95-99			
L4 2.0L Turbo 2WD	95-99			
L4 2.4L	96-99			
L4 3.0L	01-05			
L4 3.0L	01-05			
Galant				
L4 2.0L 2WD No-Turbo	89-93			
L4 2.0L AWD	92			
L4 2.4L	85-87			
L4 2.4L	94-98			
Lancer				
L4 2.0L (120HP) 5Vel (Excepto EVolution)	04-07	EJ-MI22B	215mm - 8 7/16"	20D - 19.8 x 22.3
L4 2.0L (152HP) 5Vel	08->>	EJ-MI23C	225mm - 8 7/8"	20D - 19.8 x 22.3
L4 2.4L	04-06			
L4 2.4L RALLIART 5Vel	05-06	EJ-MI23D	225mm - 8 7/8"	20D - 19.8 x 22.3
L4 2.0L (120HP) 5Vel	02-03	EJ-MI23E	215mm - 8 7/16"	20D - 19.8 x 22.3
L4 2.0L Evolution IX MR 6Vel	06	EJ-MI24B	240mm - 9 7/16"	23D - 23.0 x 25.4
Mirage				
L4 1.5L	86-89			
L4 1.5L	89-92			
L4 1.5L	93-96			
L4 1.6L	86-89			
L4 1.6L	89			
L4 1.6L	90-92			
L4 1.8L	93-96			
Precis				
L4 1.5L	89-93			
Starion				
L4 2.6L Con Intercooler	83-87			
L4 2.6L Sin Intercooler	83-87	EJ-MI23B	224mm - 8 7/8"	23D - 23.1 x 26.1
MITSUBISHI - PICK-UP / CAMIONETA				
Expo				
L4 1.8L	92-95			
L4 2.4L	92-95			
Montero				
L4 2.6L	83-85	EJ-MI23B	224mm - 8 7/8"	23D - 23.1 x 26.1
L4 2.6L	86-Abr 86	EJ-MI23B	224mm - 8 7/8"	23D - 23.1 x 26.1
L4 2.6L	May 86-89	EJ-MI23B	224mm - 8 7/8"	23D - 23.1 x 26.1
L4 3.0L	89-91			
L4 3.0L	93-99			
L4 3.5L	93-99			



DIÁMETRO CILINDRO ESCLAVO



DIÁMETRO CILINDRO MAESTRO

PRELLENADOS

COMENTARIOS

Modelo	DIÁMETRO CILINDRO ESCLAVO	DIÁMETRO CILINDRO MAESTRO	PRELLENADOS	COMENTARIOS
	HE-360006	17.4mm - 11/16"		
	HE-037817	19mm - 3/4"	HM-039766	15.8mm - 5/8"
	HE-037817	19mm - 3/4"	HM-039762	15.8mm - 5/8"
	HE-037918	19mm - 3/4"		
	HE-037817	19mm - 3/4"	HM-039762	15.8mm - 5/8"
			HM-350087	15.8mm - 5/8"
	HE-037918	19mm - 3/4"		
	HE-360007	20.6mm - 13/16"	HM-350086	15.8mm - 5/8"
	HE-360007	20.6mm - 13/16"	HM-350086	15.8mm - 5/8"
	HE-360007	20.6mm - 13/16"	HM-350087	15.8mm - 5/8"
	HE-900066	22.2mm - 7/8"		
	HE-900033			
	HE-037831	20.6mm - 13/16"	HM-039762	15.8mm - 5/8"
	HE-037918	19mm - 3/4"		
	HE-037831	20.6mm - 13/16"		
	HE-360007	20.6mm - 13/16"	HM-800016	
	HE-900066	22.2mm - 7/8"		
			HM-039386	15.8mm - 5/8"
			HM-350099	15.8mm - 5/8"
	HE-360007	20.6mm - 13/16"	HM-350099	15.8mm - 5/8"
			HM-039386	15.8mm - 5/8"
	HE-037831	20.6mm - 13/16"	HM-350099	15.8mm - 5/8"
	HE-037831	20.6mm - 13/16"	HM-039909	15.8mm - 5/8"
	HE-360007	20.6mm - 13/16"	HM-039909	15.8mm - 5/8"
	HE-037831	20.6mm - 13/16"	HM-350099	15.8mm - 5/8"
	HE-037826	25.4mm - 1"		
	HE-360007	20.6mm - 13/16"	HM-039909	15.8mm - 5/8"
	HE-360007	20.6mm - 13/16"	HM-350099	15.8mm - 5/8"
			HM-039386	15.8mm - 5/8"
	HE-037826	25.4mm - 1"	HM-039386	15.8mm - 5/8"
	HE-037826	25.4mm - 1"	HM-039386	15.8mm - 5/8"
	HE-037921	19mm - 3/4"	HM-039386	15.8mm - 5/8"
	HE-360066	19mm - 3/4"		
	HE-360066	19mm - 3/4"		



MITSUBISHI - PICK-UP / CAMIONETA

Pick-Up					
L4 2.0L	82-86	EJ-D22G		216mm - 8 1/2"	23D - 23.0 x 26.0
L4 2.0L 2WD	83-90	EJ-D22G		216mm - 8 1/2"	23D - 23.0 x 26.0
L4 2.3L Diesel, Turbo	83-85	EJ-MI23B		224mm - 8 7/8"	23D - 23.1 x 26.1
L4 2.4L	87-95	EJ-MI23A		224mm - 8 7/8"	23D - 23.1 x 26.1
L4 2.6L	83-85	EJ-MI23B		224mm - 8 7/8"	23D - 23.1 x 26.1
L4 2.6L	87-90	EJ-MI23A		224mm - 8 7/8"	23D - 23.1 x 26.1

NISSAN - AUTOMÓVIL

200SX					
L4 1.6L	95-98	EJ-N19A		190mm - 7 1/2"	18D - 18.0 x 20.5
L4 1.8L	84-86				
L4 2.0L	77-79	EJ-N20A		200mm - 7 7/8"	24D - 23.0 x 25.6
L4 2.0L	80-81	EJ-N20A		200mm - 7 7/8"	24D - 23.0 x 25.6
L4 2.0L	80-83				
L4 2.0L	84-88				
L4 2.0L	95-98	EJ-N22C		216mm - 8 1/2"	18D - 18.0 x 20.5
L4 2.4L	82-83				
V6 3.0L	87-88				
210					
L4 1.2L	80-82				
L4 1.4L	79-82				
L4 1.5L	79-82				
240SX					
L4 2.4L	89-90	EJ-N23A		224mm - 8 7/8"	24D - 23.0 x 25.6
L4 2.4L 16V 5Vel	91-94	EJ-N23B		224mm - 8 7/8"	24D - 23.0 x 25.6
L4 2.4L DOHC 16V 5Vel	96-98	EJ-N23B		224mm - 8 7/8"	24D - 23.0 x 25.6
240Z					
V6 2.4L	73				
V6 2.4L	70-74				
260Z					
V6 2.6L	70-74				
280Z					
V6 2.8L Excepto Turbo	75-83				
V6 2.8L Excepto Turbo	75-78				
V6 2.8L Turbo	79-80				
300 ZX					
V6 3.0L Excepto Turbo	84-88				
V6 3.0L Turbo	84-88	EJ-N24H		240mm - 9 7/16"	24D - 23.0 x 25.6
V6 3.0L Excepto Turbo	89-91				
V6 3.0L Excepto Turbo	89-96				
V6 3.0L Excepto Turbo	92-96				
310					
L4 1.5L	82	EJ-N18A		180mm - 7 1/16"	18D - 18 x 20.7
311					
Todas las motorizaciones	65-70	EJ-N20B		200mm - 7 7/8"	24D - 23.0 x 25.6
510					
L4 1.6L	68-73	EJ-N20B		200mm - 7 7/8"	24D - 23.0 x 25.6
L4 2.0L	78-81	EJ-N20A		200mm - 7 7/8"	24D - 23.0 x 25.6
610					
L4 1.8L	73	EJ-N20B		200mm - 7 7/8"	24D - 23.0 x 25.6



DIÁMETRO CILINDRO ESCLAVO



DIÁMETRO CILINDRO MAESTRO

PRELLENADOS

COMENTARIOS

Continuación

	HE-037497	17.4mm - 11/16"			
	HE-037497	17.4mm - 11/16"	HM-039102	15.8mm - 5/8"	
	HE-037497	17.4mm - 11/16"	HM-039275	15.8mm - 5/8"	
			HM-039755	15.8mm - 5/8"	
	HE-037497	17.4mm - 11/16"			
	HE-037497	17.4mm - 11/16"	HM-039275	15.8mm - 5/8"	
	HE-037681	17.4mm - 11/16"	HM-039275	15.8mm - 5/8"	
	HE-037495	17.4mm - 11/16"			
	HE-037495	17.4mm - 11/16"			
	HE-037495	17.4mm - 11/16"			
	HE-037497	17.4mm - 11/16"	HM-039754	15.8mm - 5/8"	
	HE-037493	19mm - 3/4"	HM-039754	15.8mm - 5/8"	
	HE-037493	19mm - 3/4"	HM-350082	15.8mm - 5/8"	
	HE-037493	19mm - 3/4"			
			HM-039102	15.8mm - 5/8"	
	HE-037493	19mm - 3/4"	HM-039102	15.8mm - 5/8"	
	HE-037493	19mm - 3/4"			
	HE-037493	19mm - 3/4"	HM-039102	15.8mm - 5/8"	
	HE-037493	19mm - 3/4"			
			HM-039275	15.8mm - 5/8"	
			HM-039275	15.8mm - 5/8"	
			HM-039828	15.8mm - 5/8"	
			HM-039776		
			HM-039926	15.8mm - 5/8"	
	HE-037497	17.4mm - 11/16"			
	HE-037493	19mm - 3/4"			



NISSAN - AUTOMÓVIL

Modelo	Año	Código de Parte	CSC	Diámetro	Estriado
610					
L4 2.0L	74-76	EJ-N20A		200mm - 7 7/8"	24D - 23.0 x 25.6
710					
L4 1.8L	74	EJ-N20A		200mm - 7 7/8"	24D - 23.0 x 25.6
L4 2.0L	75-77	EJ-N20A		200mm - 7 7/8"	24D - 23.0 x 25.6
810					
L6 2.4L	77-80				
Almera					
L4 1.8L DOHC 16 V, 5Vel	01-05	EJ-N22C		216mm - 8 1/2"	18D - 18.0 x 20.5
Aprio					
L4 1.6L 16V (K4M) 5Vel	02-10	EJ-N20D		200mm - 7 7/8"	26D - 23.0 x 25.6
Altima					
L4 2.4L DOHC 16V 5Vel	93-97	EJ-N23A		224mm - 8 7/8"	24D - 23.0 x 25.6
L4 2.4L	98-01				
L4 2.5L DOHC 16V 6Vel (No incluye volante doble masa)	02-06	EJ-N24I		240mm - 9 7/16"	24D - 25.4
L4 2.5L DOHC 16V 6Vel (Volante doble masa)	02-06	EJ-N24G		240mm - 9 7/16"	24D - 25.4
Datsun 310					
L4 1.5L	82	EJ-N18A		180mm - 7 1/16"	18D - 18 x 20.7
Datsun 810					
L4 2.4L	77-84	EJ-N20B		200mm - 7 7/8"	24D - 23.0 x 25.6
L4 2.4L	82	EJ-N18A		180mm - 7 1/16"	18D - 18 x 20.7
Datsun 1600					
L4 1.6L 4Vel	77-84	EJ-N20A		200mm - 7 7/8"	24D - 23.0 x 25.6
Datsun 1800					
L4 1.8L 4Vel	77-84	EJ-N20A		200mm - 7 7/8"	24D - 23.0 x 25.6
Datsun 160J					
L4 1.6L 4Vel	77-84	EJ-N20A		200mm - 7 7/8"	24D - 23.0 x 25.6
Datsun 180J					
L4 1.8L 4Vel	77-84	EJ-N20A		200mm - 7 7/8"	24D - 23.0 x 25.6
Hikari Coupé					
L4 1.6L 4Vel	87-92	EJ-N18A		180mm - 7 1/16"	18D - 18 x 20.7
Micra					
L4 1.4L 5Vel (Sin CSC)	05->>	EJ-N19B2		190mm - 7 1/2"	26D - 20.0 x 21.6
Lucino GSE					
L4 1.6L DOHC 16V 5Vel	99-00	EJ-N19A		190mm - 7 1/2"	18D - 18.0 x 20.5
Lucino GSR					
L4 2.0L DOHC 16V 5Vel	96-00	EJ-N22C		216mm - 8 1/2"	18D - 18.0 x 20.5
Maxima					
V6 2.4L	82-84				
V6 2.8L	82-84				
V6 3.0L	86-88	EJ-N24H		240mm - 9 7/16"	24D - 23.0 x 25.6
V6 3.0L	89-94	EJ-N24H		240mm - 9 7/16"	24D - 23.0 x 25.6
V6 3.0L	95-01	EJ-N24H		240mm - 9 7/16"	24D - 23.0 x 25.6
Ninja					
L4 1.6L Turbo, 5Vel	87	EJ-N18A		180mm - 7 1/16"	18D - 18 x 20.7
NX Coupé					
L4 1.6L	91-93	EJ-N19A		190mm - 7 1/2"	18D - 18.0 x 20.5
L4 2.0L	91-93	EJ-N22C		216mm - 8 1/2"	18D - 18.0 x 20.5
Platina					
L4 1.6L 16V (K4M) 5Vel	02-10	EJ-N20D		200mm - 7 7/8"	26D - 23.0 x 25.6



DIÁMETRO CILINDRO ESCLAVO



DIÁMETRO CILINDRO MAESTRO

PRELLENADOS

COMENTARIOS

Diámetro Cilindro Esclavo	Diámetro Cilindro Maestro	Prellenados	Comentarios
Continuación			
HE-037493	19mm - 3/4"		Continuación
HE-037493	19mm - 3/4"		
HE-037493	19mm - 3/4"		
HE-037493	19mm - 3/4"		
HE-360114		HM-800029	
HE-037928	19mm - 3/4"	HM-039933	15.8mm - 5/8"
HE-037928	19mm - 3/4"	HM-800006	
		HM-039102	15.8mm - 5/8"
		HM-039102	15.8mm - 5/8"
		HM-039102	15.8mm - 5/8"
HE-037493	19mm - 3/4"		
HE-037493	19mm - 3/4"		
HE-037835	19mm - 3/4"	HM-039755	15.8mm - 5/8"
HE-037928	19mm - 3/4"	HM-039755	15.8mm - 5/8"



NISSAN - AUTOMÓVIL

APLICACIÓN	NÚMERO DE PARTE	CSC	DIÁMETRO	ESTRIADO
Pulsar				
L4 1.6L	82-86	EJ-N18A	180mm - 7 1/16"	18D - 18 x 20.7
L4 1.6L	87-90	EJ-N19A	190mm - 7 1/2"	18D - 18.0 x 20.5
Pulsar				
L4 1.8L	88-89			
Sakura				
L4 1.8L 5Vel	82-86	EJ-N23A	224mm - 8 7/8"	24D - 23.0 x 25.6
Samurai				
L4 1.8L 5Vel	85-88	EJ-N23A	224mm - 8 7/8"	24D - 23.0 x 25.6
Sentra				
L4 1.5L	82-83	EJ-N18A	180mm - 7 1/16"	18D - 18 x 20.7
L4 1.6L	83-85	EJ-N18A	180mm - 7 1/16"	18D - 18 x 20.7
L4 1.6L	86-98	EJ-N19A	190mm - 7 1/2"	18D - 18.0 x 20.5
L4 1.6L 16V	96-00	EJ-N19A	190mm - 7 1/2"	18D - 18.0 x 20.5
L4 2.0L 16V 5Vel	96-00	EJ-N22C	216mm - 8 1/2"	18D - 18.0 x 20.5
Sentra Serie B12				
L4 1.6L	86-03	EJ-N19A	190mm - 7 1/2"	18D - 18.0 x 20.5
Sentra Serie B13				
L4 1.6L	86-03	EJ-N19A	190mm - 7 1/2"	18D - 18.0 x 20.5
Sentra Serie B14				
L4 1.6L	86-03	EJ-N19A	190mm - 7 1/2"	18D - 18.0 x 20.5
Sentra GSS				
L4 2.0L FI, DOHC 16V 5Vel	96-00	EJ-N22C	216mm - 8 1/2"	18D - 18.0 x 20.5
L4 2.0L FI, DOHC 16V 5Vel	01	EJ-N22C	216mm - 8 1/2"	18D - 18.0 x 20.5
Sentra GST				
L4 1.6L FI, DOHC 16V 5Vel	96-00	EJ-N19A	190mm - 7 1/2"	18D - 18.0 x 20.5
L4 1.8L FI, DOHC 16V 5Vel	01-06	EJ-N22C	216mm - 8 1/2"	18D - 18.0 x 20.5
Sentra GSX				
L4 1.6L FI, DOHC 16V 5Vel	96-00	EJ-N19A	190mm - 7 1/2"	18D - 18.0 x 20.5
L4 1.8L FI, DOHC 16V 5Vel	01-06	EJ-N22C	216mm - 8 1/2"	18D - 18.0 x 20.5
Sentra				
L4 2.0L FI, DOHC 16V 6Vel (Sin CSC)	07->>	EJ-N23H	226mm - 8 7/8"	21D - 21.2 x 23.8
L4 2.0L FI, DOHC 16V 6Vel	07->>	EJ-N23H3	X	224mm - 8 7/8"
Sentra SE-R SpecV				
L4 2.5L (177HP) DOHC 16V 6Vel (Volante doble masa)	02-06	EJ-N24G	240mm - 9 7/16"	24D - 25.4
Stanza				
L4 2.0L Hatchback/Sedán	85-89			
L4 2.0L Hatchback/Sedán	86-87	EJ-N23F	224mm - 8 7/8"	24D - 23.0 x 25.6
L4 2.0L Hatchback/Sedán	86-87	EJ-N23F	224mm - 8 7/8"	24D - 23.0 x 25.6
L4 2.0L Wagon	86-89	EJ-N23F	224mm - 8 7/8"	24D - 23.0 x 25.6
L4 2.0L Hatchback/Sedán	88-89	EJ-N23F	224mm - 8 7/8"	24D - 23.0 x 25.6
L4 2.0L Hatchback/Sedán	88-89	EJ-N23F	224mm - 8 7/8"	24D - 23.0 x 25.6
L4 2.4L KA24	90	EJ-N23A	224mm - 8 7/8"	24D - 23.0 x 25.6
L4 2.4L KA24	90	EJ-N23A	224mm - 8 7/8"	24D - 23.0 x 25.6
Tiida				
L4 1.8L FI, DOHC 16V 6Vel (Sin CSC) (No incluye volante doble masa)	07->>	EJ-N23H	226mm - 8 7/8"	21D - 21.2 x 23.8
L4 1.8L FI DOHC 16V 6Vel (No incluye volante doble masa)	07->>	EJ-N23H3	X	224mm - 8 7/8"
Tsubame				
L4 1.6L DOHC 16V 4 Y 5Vel	93-03	EJ-N19A	190mm - 7 1/2"	18D - 18.0 x 20.5



DIÁMETRO CILINDRO ESCLAVO



DIÁMETRO CILINDRO MAESTRO

PRELLENADOS

COMENTARIOS

Continuación

DIÁMETRO CILINDRO ESCLAVO	DIÁMETRO CILINDRO MAESTRO	PRELLENADOS	COMENTARIOS
HE-037928	19mm - 3/4"	HM-039774	15.8mm - 5/8"
HE-037928	19mm - 3/4"	HM-039774	15.8mm - 5/8"
HE-360114		HM-800029	
HE-360114		HM-800029	
HE-360114		HM-800029	
HE-360114		HM-800029	
EC-N23H3			
		HM-040007	
		HM-039607	15.8mm - 5/8"
		HM-039275	15.8mm - 5/8"
		HM-039275	15.8mm - 5/8"
HE-037928	19mm - 3/4"	HM-039275	15.8mm - 5/8"
HE-037928	19mm - 3/4"	HM-039275	15.8mm - 5/8"
EC-N23H3			



NISSAN - PICK-UP / CAMIONETA

Pick-Up					
L4 2.4L	80-86	EJ-N24H		240mm - 9 7/16"	24D - 23.0 x 25.6
L4 2.4L 12V (KA24E) 5Vel	97-08	EJ-N24B		240mm - 9 7/16"	24D - 23.0 x 25.6
L4 2.4L 12V (KA24E) 5Vel	95-96	EJ-N24B		240mm - 9 7/16"	24D - 23.0 x 25.6
V6 3.0L	85-96	EJ-N25A		250mm - 9 13/16"	24D - 23.0 x 25.6
V6 3.0L	95-96	EJ-N24B		240mm - 9 7/16"	24D - 23.0 x 25.6
Pick-Up Doble Cabina (D21)					
L4 2.4L	86-91	EJ-N24H		240mm - 9 7/16"	24D - 23.0 x 25.6
L4 2.4L	85-97	EJ-N24H		240mm - 9 7/16"	24D - 23.0 x 25.6
L4 2.4L 12V 5Vel	91-93	EJ-N24A		240mm - 9 7/16"	24D - 23.0 x 25.6
L4 2.4L 12V 5Vel	94-96	EJ-N24A		240mm - 9 7/16"	24D - 23.0 x 25.6
L4 2.4L 12V (KA24E) 5Vel	91-96	EJ-N24B		240mm - 9 7/16"	24D - 23.0 x 25.6
L4 2.4L 12V (KA24E) 5Vel	97-08	EJ-N24B		240mm - 9 7/16"	24D - 23.0 x 25.6
L4 3.0L	87-91				
Pick-Up NP300 (D22)					
L4 2.5L Diesel	08->	EJ-N24L		240mm - 9 7/16"	24D - 23.0 x 25.6
Urvan					
L4 2.4L 5Vel	00-04	EJ-N24B		240mm - 9 7/16"	24D - 23.0 x 25.6
L4 2.4L 5Vel	00->	EJ-N24F		240mm - 9 7/16"	24D - 23.0 x 25.6
L4 3.0L Diesel 5Vel	08->	EJ-N24K		240mm - 9 7/16"	24D - 23.0 x 25.6
Xterra					
L4 2.4L 12V (KA24E) 5Vel	99-04	EJ-N24B		240mm - 9 7/16"	24D - 23.0 x 25.6
V6 3.3L	00-04				

OLDSMOBILE

Achieva					
L4 2.3L DOHC	92-93	EJ-GM23B	X	232mm - 9 1/8"	14D - 22.0 x 25.0
L4 2.3L SOHC	92-93				
L4 2.3L DOHC	94	EJ-GM23B	X	232mm - 9 1/8"	14D - 22.0 x 25.0
L4 2.3L SOHC	94				
L4 2.3L DOHC	95				
L4 2.4L	96-98				
Alero					
L4 2.2L	02-04	EJ-GM23M	X	225mm - 8 7/8"	14D - 22.0 x 25.0
L4 2.4L	99-01	EJ-GM23L	X	225mm - 8 7/8"	14D - 22.0 x 25.0
Belvedere					
V8 5.2L (318")	60	EJ-D28D		278mm - 10 15/16"	23D - 23.1 x 26.1
V8 6.3L (383") Versión 11"	68-69	EJ-D28D		278mm - 10 15/16"	23D - 23.1 x 26.1
Calais					
L4 2.3L	88-91	EJ-GM23A		232mm - 9 1/8"	14D - 22.0 x 25.0
L4 2.5L	85-91	EJ-GM22E		215mm - 8 7/16"	14D - 22.0 x 25.0
Caravelle					
V8 5.2L (318")	60	EJ-D28D		278mm - 10 15/16"	23D - 23.1 x 26.1
V8 6.3L (383") Versión 11"	68-69	EJ-D28D		278mm - 10 15/16"	23D - 23.1 x 26.1
Ciera					
L4 2.3L	90	EJ-GM23A		232mm - 9 1/8"	14D - 22.0 x 25.0
L4 2.5L	84	EJ-GM23C		232mm - 9 1/8"	14D - 22.0 x 25.0
L4 2.5L	85-86	EJ-GM22E		215mm - 8 7/16"	14D - 22.0 x 25.0
V6 2.8L	88-90	EJ-GM23A		232mm - 9 1/8"	14D - 22.0 x 25.0
V6 3.1L	89-90				
V6 3.8L	79-82	EJ-GM26B		264mm - 10 7/16"	10D - 23.2 x 28.8



DIÁMETRO CILINDRO ESCLAVO



DIÁMETRO CILINDRO MAESTRO

PRELLENADOS

COMENTARIOS

Continuación

Continuación

	HE-037541	19mm - 3/4"			
	HE-037680	17.4mm - 11/16"			
	HE-037680	17.4mm - 11/16"	HM-039275	15.8mm - 5/8"	
	HE-037681	17.4mm - 11/16"			
			HM-039275	15.8mm - 5/8"	
			HM-039275	15.8mm - 5/8"	
	HE-037680	17.4mm - 11/16"			
			HM-039275	15.8mm - 5/8"	
	HE-037627	19mm - 3/4"			
	HE-037627	19mm - 3/4"			
			HM-350119		
			HM-350119		
EC-GM23B	HE-360000	31.7mm - 1 1/4"			
	HE-360000	31.7mm - 1 1/4"			
EC-GM23B			HM-039929	17.8mm - 45/64"	
			HM-039929	17.8mm - 45/64"	
			HM-039929	17.8mm - 45/64"	
			HM-039929	17.8mm - 45/64"	
EC-GM23M					
EC-GM23M					
	HE-360002	31.7mm - 1 1/4"			
	HE-360002	31.7mm - 1 1/4"			
	HE-360000	31.7mm - 1 1/4"			
	HE-360000	31.7mm - 1 1/4"			
	HE-360000	31.7mm - 1 1/4"			
	HE-360000	31.7mm - 1 1/4"			



OLDSMOBILE

Firenza

L4 2.0L 4Vel	87				
L4 2.0L 5Vel	87	EJ-GM21B		215mm - 8 7/16"	14D - 22.0 x 25.0
L4 2.0L (Versión "diafragma elevado")	88	EJ-GM22E		215mm - 8 7/16"	14D - 22.0 x 25.0
L4 2.0L 5Vel	88	EJ-GM21B		215mm - 8 7/16"	14D - 22.0 x 25.0
V6 2.8L	85-86				
V6 2.8L	87	EJ-GM23A		232mm - 9 1/8"	14D - 22.0 x 25.0

Fury

V8 5.2L (318")	60	EJ-D28D		278mm - 10 15/16"	23D - 23.1 x 26.1
V8 6.3L (383") Versión 11"	68-69	EJ-D28D		278mm - 10 15/16"	23D - 23.1 x 26.1

Grand Fury

V8 5.2L (318")	60	EJ-D28D		278mm - 10 15/16"	23D - 23.1 x 26.1
V8 6.3L (383") Versión 11"	68-69	EJ-D28D		278mm - 10 15/16"	23D - 23.1 x 26.1

GTX

V8 5.2L (318")	60	EJ-D28D		278mm - 10 15/16"	23D - 23.1 x 26.1
V8 6.3L (383") Versión 11"	68-69	EJ-D28D		278mm - 10 15/16"	23D - 23.1 x 26.1

Jetstar

V8 5.4L (330") Versión 11"	64-66	EJ-GM28J		280mm - 11"	10D - 23.2 x 28.8
V8 7.0L (425") Versión 10"	65	EJ-GM26B		264mm - 10 7/16"	10D - 23.2 x 28.8
V8 7.0L (425") Versión 11"	65	EJ-GM28J		280mm - 11"	10D - 23.2 x 28.8

Omega

L4 2.5L	80-84	EJ-GM23C		232mm - 9 1/8"	14D - 22.0 x 25.0
V6 2.8L	80-84	EJ-GM23C		232mm - 9 1/8"	14D - 22.0 x 25.0
V6 3.8L	75-79	EJ-GM26B		264mm - 10 7/16"	10D - 23.2 x 28.8
V8 5.0L (305")	79	EJ-GM26B		264mm - 10 7/16"	10D - 23.2 x 28.8
V8 5.7L (350") 3Vel.	73	EJ-GM26B		264mm - 10 7/16"	10D - 23.2 x 28.8
V8 5.7L (350") 4Vel	73	EJ-GM26C		264mm - 10 7/16"	26D - 26.6 x 29.6

Plaza

V8 5.2L (318")	60	EJ-D28D		278mm - 10 15/16"	23D - 23.1 x 26.1
V8 6.3L (383") Versión 11"	68-69	EJ-D28D		278mm - 10 15/16"	23D - 23.1 x 26.1

Roadrunner

V8 5.2L (318")	60	EJ-D28D		278mm - 10 15/16"	23D - 23.1 x 26.1
V8 6.3L (383") Versión 11"	68-69	EJ-D28D		278mm - 10 15/16"	23D - 23.1 x 26.1

Satellite

V8 5.2L (318")	60	EJ-D28D		278mm - 10 15/16"	23D - 23.1 x 26.1
V8 6.3L (383") Versión 11"	68-69	EJ-D28D		278mm - 10 15/16"	23D - 23.1 x 26.1

Savoy

V8 5.2L (318")	60	EJ-D28D		278mm - 10 15/16"	23D - 23.1 x 26.1
V8 6.3L (383") Versión 11"	68-69	EJ-D28D		278mm - 10 15/16"	23D - 23.1 x 26.1

Scamp

V8 6.3L (383") Versión 11"	69	EJ-D28D		278mm - 10 15/16"	23D - 23.1 x 26.1
----------------------------	----	---------	--	-------------------	-------------------

Starfire

V8 7.0L (425") Versión 10"	65	EJ-GM26B		264mm - 10 7/16"	10D - 23.2 x 28.8
V8 7.0L (425") Versión 11"	65	EJ-GM28J		280mm - 11"	10D - 23.2 x 28.8
V8 7.0L (425")	66-67	EJ-GM28J		280mm - 11"	10D - 23.2 x 28.8

Vista Cruiser

V8 5.4L (330") Versión 11"	64-67	EJ-GM28J		280mm - 11"	10D - 23.2 x 28.8
V8 5.7L (350")	68-70	EJ-GM26B		264mm - 10 7/16"	10D - 23.2 x 28.8
V8 5.7L (350") 3Vel.	71-72	EJ-GM26B		264mm - 10 7/16"	10D - 23.2 x 28.8
V8 5.7L (350") 4Vel	71-72	EJ-GM26C		264mm - 10 7/16"	26D - 26.6 x 29.6



DIÁMETRO CILINDRO ESCLAVO



DIÁMETRO CILINDRO MAESTRO

PRELLENADOS

COMENTARIOS

Continuación

Continuación

HE-360002	31.7mm - 1 1/4"	HM-350026	22.2mm - 7/8"		
HE-360002	31.7mm - 1 1/4"	HM-350026	22.2mm - 7/8"		
HE-360002	31.7mm - 1 1/4"	HM-350026	22.2mm - 7/8"		
HE-360002	31.7mm - 1 1/4"	HM-350026	22.2mm - 7/8"		
HE-360002	31.7mm - 1 1/4"	HM-350026	22.2mm - 7/8"		
HE-360002	31.7mm - 1 1/4"	HM-350026	22.2mm - 7/8"		